TRANSDUCERS



- New models NTS, NT110, NT41, NES, NESD, NTBT, and NTBT-DL
- Basic to highly customized models
- Hydraulic and pneumatic designs
- Models with accuracy ranges of 1%, .4% and .25%
- Vacuum ranges to 10,000 PSI
- IP69K seal available for the NT25, enabling high-pressure wash down capability
- Compact designs
- Custom outputs and ranges available
- Multiple industry applications



Features

- Totally digital proprietary design
- Innovative redundant sensing elements
- 24V digital output for pressure or temp switch point
- Voltage and current outputs
- Custom pressure ranges and outputs available
- More standard pressure ranges, industry first
- Optional 4x over pressure is available up to 5,000 PSI
- 0.25% accuracy
- ASIC technology, no zero/span potentiometers
- All stainless steel welded housing
- IP-69K rated seal available (high pressure wash down)
- Innovative low current consumption
- Programmable systems available for OEM/systems integrators for in-house configuring of outputs, ranges and set points to reduce inventory and lead times
- Calibration certificates available (contact customer service)

C€ RoHS

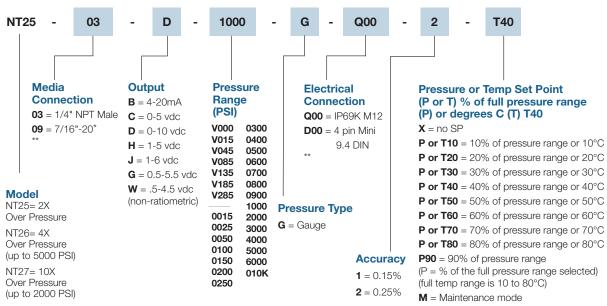
Description

The NT25 Series digital/configurable is an industry first. This industrial pressure transducer features stability and accuracy over a wide temperature range. It is lower in cost than competitive units typically not found in older analog designs. It is also plug and play, which is not found in most lowergrade competitive units.

With its proprietary digital/ASIC technology, the NT25 Series features field-proven redundant sensing elements without the need for solder in resistors or trim pots that can drift over time. This provides years of excellent performance and reliability even in the harshest applications. This combined with optional 4x over pressure and the optional integrated temperature or pressure digital switch feature, makes the NT25 Series truly an industry first and second to none.

For extreme applications where power washers are used for wash down, the NT25 Series optional IP69K seal, another industry first, makes it ideal no matter what the environment.

With its flexible, low-power design and lower manufacturing costs, the NT25 Series offers outstanding value.



How to Order (Example: Part Number: NT25 - 03 - D - 1000 - G - Q00 - 2 - T40)

* For pressure 3000 PSI and higher only.

** Consult factory for further OEM options. WWW.MICP.COM

Performance

Accuracy Overange Protection Pressure Range Burst Pressure Pressure Cycles Update Time Digital Output

Environmental Data

Temperature Compensated Temperatures Operating Temperatures Storage Total Error Band (TEB) Stability Shock Vibration EMI/RFI Protection Rating

Mechanical Configuration

Pressure Connections Wetted Material Electrical Connection Case (housing)

Electrical Data

Excitation

Output Output Load

Current Consumption

Output Noise Reverse Polarity Protection Zero Offset CE Approval

Set Point for Either Pressure or Temperature Performance @ 25°C (77°F) 0.25% BFSL (includes: non-linearity, hysteresis and non-repeatability) 2x Rated Pressure or optional 4x and 10x see ordering chart - up to 6000 PSI (690 bar) (optional higher ranges available) 5x or 20,000 PSI, whichever is less >100 million <=1msec Optional digital output for pressure or temp switch point (not available on 4-20mA output units)

-40° to 100°C (-40 to 212°F) -40° to 100°C (-40 to 212°F) -40° to 125°C (-40° to 250°F) 0.9% 0.25% FS typical (1 year) 100g, 6 ms, 1/2 sine per EN 60068-2-27, EN 60068-2-29 12g peak, 10 to 2000 Hz per EN60068-2-6, EN60068-2-64 Yes Up to IP-69K available (high pressure wash down)

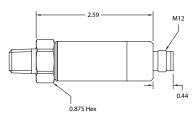
See ordering chart 17-4PH stainless steel (for other materials consult factory) 9.4 Din, IP-69K 4 pin M12 Connector 304 stainless steel

4.0-28 VDC, Typ (must be at least 0.3V above full output voltage)
(7.5 VDC min for 4-20mA)
see ordering chart
0-800 Ohms @ 10-28 VDC for current output 10K Ohms minimum for voltage outputs
25mA max (current output), <5mA (voltage output)
without digital output, <8mA with digital output
<2mV RMS
Yes
1%
Yes. Shield must be attached to connector housing (not tested with cable lengths over 30 meters).

For pressure, this is done by selecting a percentage of your transducer's full range and this will be the set point (40% of a 1000 PSI range will have the set point at 400 PSI) "P40". For temperature, simply select in degrees C where you want the set point to be (selecting 40°C will be represented by "T40" in the part number). The maintenance mode output indicates 1/2 bridge failure.

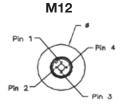
Maintenance Mode

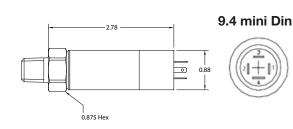
Electrical Connections



NT25 M12 Pin Assignments

Voltage Units Pin 1 = - Power Supply Pin 2 = Output Pin 3 = Common Pin 4 = Digital Output (optional)





NT25 9.4 Pin Assignments

Voltage Units
Pin 1 = + Power Supply
Pin 2 = - Power Supply
Pin 3 = Output
Pin 4 = Digital Output (optional)

Current Units Pin 1 = + Power Supply Pin 2 = Output Pin 3 = N/C Pin 4 = N/C

www.mfcp.com

Current Units

Pin 2 = N/C

Pin 3 = Output Pin 4 = N/C

Pin 1 = + Power Supply



Features

- Vacuum ranges to 10,000 PSI
- Various outputs
- Compact designs
- 316 stainless steel wetted parts
- Low cost
- Better 0.4% accuracy
- Custom outputs and ranges available
- OEM tested and approved

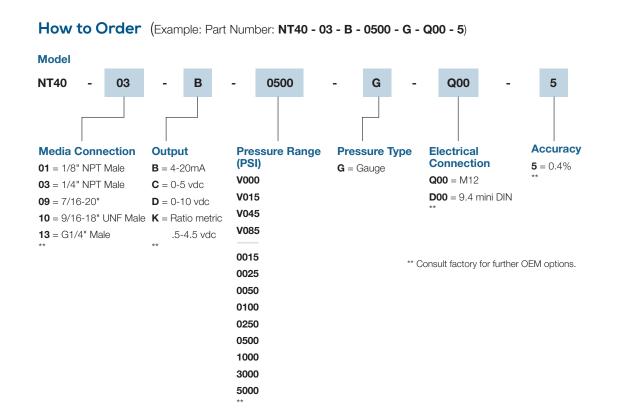
Application

- Hydraulic/mobile hydraulic
- Pneumatic systems
- Food and beverage Industry
- Refrigeration systems
- Pumps and compressors
- Energy and water management
- Construction and
 agricultural equipment

C€ RoHS

Description

The NT40 Series Pressure Transducer utilizes piezoresistance technology in an all stainless steel body. It is compact in size, has long term stability, is easy to install, and is very economical, as well as reliable. The NT40 sets a new price-performance standard for low cost, high volume commercial and industrial applications.



Input

8-28 VDC
VAC to 10,000 PSI
1.5 x full scale
3 x full scale
More than 4 million cycles

Performance

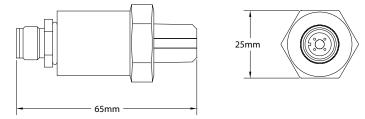
Accuracy	0.4%
Stability	0.2% full scale
Compensated Temperatures	-10 to 75°C (14 to 167°F)
Operating Temperatures	-20 to 80°C (-4 to 176°F)
Zero and Span Offset Tolerance	1.5%

Mechanical Configuration

Pressure Port	
Electrical Connection	
Sealing Rating	
Diaphragm Material	

1/4 NPT (standard) * M12 * IP67 when used with M12 cable assembly 0-75 PSI = 316 SS • 100-1500 PSI = Ceramic • 2,000-10,000 PSI = 17 - 4 SS

For best performance, use shielded cables. Mating cable assemblies sold separately. * Consult factory for further OEM options.



Electrical Connections

Signal	Function	Color	Pin	Electrical Connector
0-5V	Supply V +	Red	1	DIN 4 pin (9.4)
	Com	Black	2	
	Output	White	3	3
4-20mA	Supply V	Red	1	4
	Output	Black	2	not used
0-5V	Supply V +	Black	1	M12 4 not used
	Output +	Red	2	
	Com	White	3	
4-20mA	Supply V +	Brown	1	
	Output	Blue	3	2

Features

- Vacuum ranges to 285 PSI or 3 to 10,000 PSI
- Various outputs
- Compact designs
- 316 stainless steel housing
- All stainless steel wetted parts
- Low cost
- Better 0.4% accuracy
- Custom outputs and ranges available
- OEM tested and approved
- Low power consumption
- High 125°C (257°F) operating temperature

Application

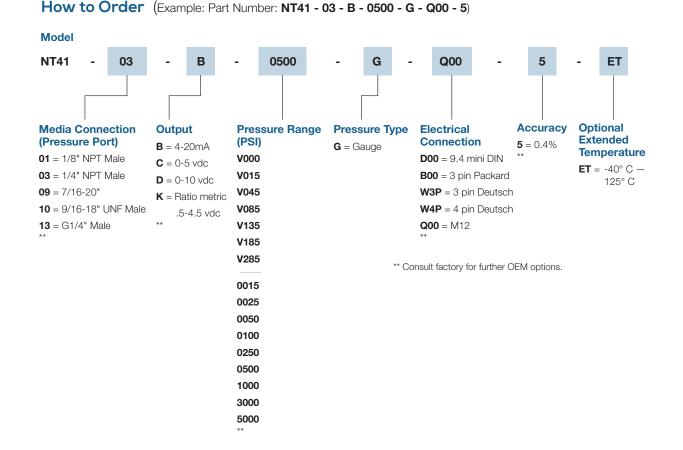
- Hydraulic/mobile hydraulic
- Pneumatic systems
- Food and beverage Industry
- Refrigeration systems
- Pumps and compressors
- Energy and water management
- Construction and
 agricultural equipment



C€ RoHS

Description

The NT41 Series Pressure Transducer utilizes piezoresistance technology in an all stainless steel body. It is compact in size, has long term stability, is easy to install, and is very economical, as well as reliable. The NT41 sets a new price-performance standard for low cost, high volume commercial and industrial applications.



Input

Supply Voltage	8-28 VDC
Pressure Range	VAC to 10,000 PSI
Proof Pressure	3 - 6,000 PSI = 3x 6,000 - 10k PSI = 2x
Burst Pressure	3 - 6,000 PSI = 4x 6,000 - 10k PSI = 3x
Fatigue Life	More than 4 million cycles

Performance

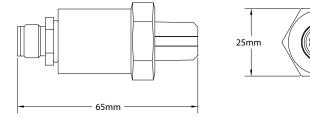
0.4%
0.2% full scale
-10 to 100°C (14 to 212°F)
-20 to 125°C (-4 to 257°F)
1.5%

Mechanical Configuration

Pressure Port	
Electrical Connection	
Sealing Rating	
Wetted Parts	

1/4 NPT (standard) * M12*, 3 pin Deutsch, 4 pin Deutsch IP67 when used with M12 cable assembly 316 stainless steel

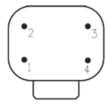
For best performance, use shielded cables. Mating cable assemblies sold separately. * Consult factory for further OEM options.



Electrical Connections

Signal	Function	Color	Pin	Electrical Connector
0-5V	Supply V +	Brown	1	M12
	Output +	White	2	4 not used
	Com	Blue	3	1 0 0 3
4-20mA	Supply V	Brown	1	2
	Output	Blue	3	

x4	Pin1	Pin2	Pin3	Pin4
mA	Output+	Supply+	N/C	N/C
V	COM	Supply+	N/C	Output+



Transducer View Deutsch DT04-4P



Features

- Vacuum ranges to 10,000 PSI
- Various outputs
- Compact designs
- 316 stainless steel wetted parts
- Low cost
- Industrial 1% accuracy
- Custom outputs and ranges available
- OEM tested and approved


Application

- Hydraulic/mobile hydraulic
- Pneumatic systems
- · Food and beverage industry
- Refrigeration systems
- Pumps and compressors
- Energy and water management
- Construction and agricultural equipment

C€ RoHS

Description

The NT100 Series Pressure Transducer utilizes piezoresistance technology in an all stainless steel body. It is compact in size, has long term stability, is easy to install, and is very economical, as well as reliable. The NT100 sets a new price-performance standard for low cost, high volume commercial and industrial applications.



Input

Supply Voltage Pressure Range Proof Pressure Burst Pressure Fatigue Life 8-28 VDC VAC to 10,000 PSI 1.5 x full scale 3 x full scale More than 4 million cycles

Performance

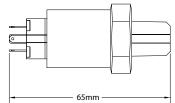
AccuracyTStabilityCCompensated Temperatures-Operating Temperatures-Zero and Span Offset Tolerance1

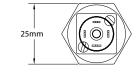
1% 0.2% full scale -10 to 75°C (14 to 167°F) -20 to 80°C (-4 to 176°F) 1.5%

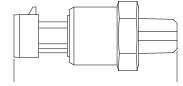
Mechanical Configuration

Pressure Port Electrical Connection Sealing Rating Wetted Parts 1/4 NPT (standard) * 9.4 mini DIN, 3 pin Packard * IP65 with standard 9.4 DIN cable 316 stainless steel

For best performance, use shielded cables. Mating cable assemblies sold separately. * Consult factory for further OEM options.









Electrical Connections

Signal	Function	Color	Pin	Electrical Connector
0-5V	Supply V +	Red	1	DIN 4 pin (9.4)
	Com	Black	2	2
	Output	White	3	
	N/A	N/A	4	$\begin{pmatrix} 2 \\ \end{pmatrix} \qquad \qquad$
4-20mA	Supply V	Red	1	4
	Output	Black	2	
0-5V	Com	_	А	3 pin Packard
	Supply +	-	В	
	Output +	-	С	A B
4-20mA	Output	-	А	
	Supply +	-	В	

Transducer NT110

Features

- Vacuum ranges to 285 PSI or 3 to10,000 PSI
- Various outputs
- Compact designs
- 316 stainless steel housing
- All stainless steel wetted parts
- Low cost
- Industrial 1% accuracy
- Custom outputs and ranges available
- OEM tested and approved
- Low power consumption
- High 125°C (257°F) operating temperature

Application

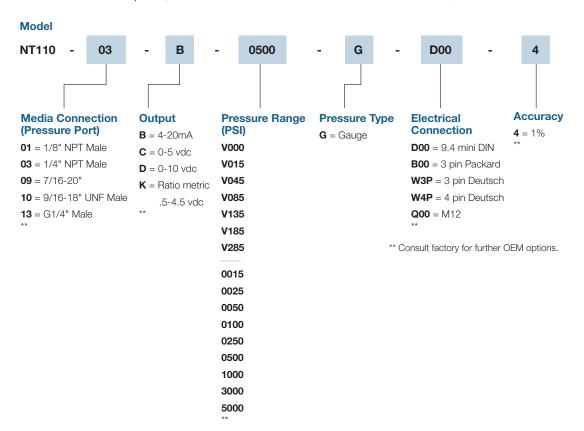
- Hydraulic/mobile hydraulic
- Pneumatic systems
- Food and beverage industry
- Refrigeration systems
- Pumps and compressors
- Energy and water management
- Construction and agricultural equipment



C€ RoHS

Description

The NT110 Series Pressure Transducer utilizes piezoresistance technology in an all stainless steel body. It is compact in size, has long term stability, is easy to install, and is very economical, as well as reliable. The NT110 sets a new price-performance standard for low cost, high volume commercial and industrial applications.



How to Order (Example: Part Number: NT110 - 03 - B - 0500 - G - D00 - 4)

Input

Supply Voltage	8-28 VDC
Pressure Range	VAC to 285 PSI or 3 to 10,000 PSI
Proof Pressure	3 - 6,000 PSI = 3x 6,000 - 10 PSI = 2x
Burst Pressure	3 - 6,000 PSI = 4x 6,000 - 10 PSI = 3x
Fatigue Life	More than 4 million cycles

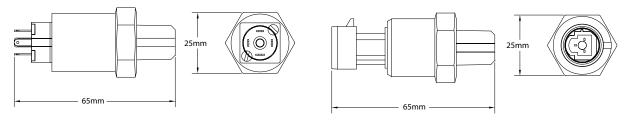
Performance

i ononnanoo	
Accuracy	1% FS, BFSL
Stability	0.2% full scale
Compensated Temperatures	-10 to 100°C (14 to 212°F)
Operating Temperatures	-20 to 125°C (-4 to 257°F)
Zero and Span Offset Tolerance	1.5%
Current Consumption	Approx 3mA for voltage output, 22mA for current output (4-20mA)
Shock	50g, 11ms, 1/2 sign
Vibration	11g peak from 10 to 400 Hz

Mechanical Configuration

1/4 NPT (standard) *
9.4 mini DIN, 3 pin Packard *
IP65 with standard 9.4 DIN cable
316 stainless steel
316 SS <1500 psi, 17-4 SS >1500 PSI, wetted parts are SS, no internal O-Rings
CE

For best performance, use shielded cables. Mating cable assemblies sold separately. * Consult factory for further OEM options.



Electrical Connections

Signal	Function	Color	Pin	Electrical Connector	
0-5V	Supply V +	Red	1	DIN 4 pin (9.4)	Load
	Com	Black	2		- + Output
	Output	White	3	3	
	N/A	N/A	4	$- Black \begin{pmatrix} 2 \\ 2 \end{pmatrix} \bigcirc 1 \end{pmatrix}$	
4-20mA	Supply V	Red	1		4 N/C
	Output	Black	2		0-5VDC Output
0-5V	Com	Black	А	3 pin Packard	3 N/C
	Supply +	Red	В		Output ² Output
	Output +	White	С		4 N/C
4-20mA	Output	Black	А		Load
	Supply +	Red	В		4-20mAOutput

Electronic Pressure Switch – With Relay Output NES

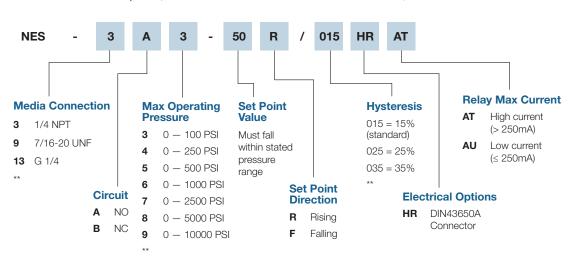
Features

- Operating temperature: -40° C to 90° C
- Power supply: 9 VDC to 28 VDC
- Power supply current: 35mA maximum
- Relay output: 250 VAC/220 VDC, 10A maximum
- Relay type: normally open or normally closed
- Media connection: 1/4" NPT standard (consult factory for other options)
- Pressure ranges: up to 10,000 PSI
- Set point and hysteresis: factory programmable
- UL recognized component

Description

The NES Electronic Pressure Switch Digital Technology brings a new level of performance to the pressure switch world. The NES features a solid stainless steel long life header/diaphragm for demanding applications where o-rings and creeper compatibility are a thing of the past. The NES houses the proprietary redundant bridge circuit for high-shock and high-vibration environments making it ideal for off road/mobile hydraulic applications where downtime is not an option. These industry firsts combined with the factory programmable set-point and hysteresis allows for low-cost custom solutions with next day shipments.

91



How to Order (Example: Part Number: NES - 3A3 - 50R/015HRAT)

Pressure ranges and outputs listed above are quick ship versions.

Specifications may change without notice. The information we supply is believed to be accurate and reliable as of this printing. However, we assume no responsibility for its use. While we provide application assistance personally, through our literature and the Nason website, it is up to the customer to determine the suitability of the product in the application.

Performance

Accuracy: Overange Protection: Pressure Range:

Burst Pressure:

Relay Life: Update Time: Relay Output: Relay Max Current:

Environmental Data

Compensated Temperatures: Operating Temperatures: Storage: TEB: Long Term Drift: Shock: Vibration: EMI/FRI Protection: Rating: Approvals:

Performance @ 25° C (77° F) 0.5% of max operating pressure (see ordering code) 2x Rated Pressure and optional 4x see ordering chart - up to 10,000 PSI (689 bar) 5x or 20,000 PSI, whichever is less >2 million @ 100mA at 240 VAC, Typ* <1msec 250 VAC/220 VDC, up to 5A standard 10A Max Low Current \leq 250mA, High Current > 250mA, 10A Max (increased current results in reduced lifecycle*)

-40° to 90° C (-40° to 194° F) -40° to 90° C (-40° to 194° F) -40° to 125° C (-40° to 250° F) 1% of max operating pressure (see ordering code) 0.2% FS/vear (non-cumulative) 2g, 11 ms, 1/2 sine 4g, peak, 30 to 400 Hz Yes IP65 UL (approved connector, max ambient temperature at 55° C for L relay version; max ambient temperature at 20° C for H relay version)

Mechanical Configuration

Media Connection: Wetted Material: Electrical Connection: Case:

Electrical Data

Excitation: Output: Current Consumption: Reverse Polarity Protection: Set Points:

1/4" NPT Male (standard) 17-4PH stainless steel Large DIN (housing) 304 stainless steel/polycarbonate plastic

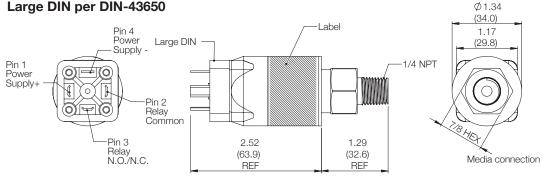
9-28 VDC, Typ Relay output 35mA max Yes No set points in vacuum range, 5 PSI Min set point with <100 PSI, 10% of configured pressure min set point >100 PSI range

Mating connectors and cable assemblies sold separately.

*Refer to relay datasheet for lifecycle information: TE connectivity, high current relay, product code PB114024, part number 9-1415029-1.

Electrical Connections

Large DIN per DIN-43650



Large DIN per DIN-43650

Pin 1: Power supply +: 9 VDC to 28 VDC

Pin 2: Relay common

Pin 3: Relay N.O./N.C.

Pin 4: Power supply -

Dimensions are in inches (mm) and for reference only.

Pressure Switch/Transducer NESD

Features

- Compensated temperature: -40° C to 85° C
- **Operating temperature:** -40° C to 100° C •
- Power supply: 10.5 VDC to 28 VDC •
- **Display:** 4-digit, bi-color display (red or green) •
- Outputs: Digital : 250 mA max (PNP) or 200 mA max (NPN), or optional analog output: up to 10.5 VDC or up to 28 VDC (field selectable)
- Media connection: 1/4" NPT, 7/16-20 UNF, G 1/4
- **Pressure ranges:** Wide variety up to 10K psig

Description

13 G 1/4

**

What makes the NESD model stand apart is the unique LED display - which allows for 360° scrolling, or you can lock the display in one location. It also features field-programmable set points and hysteresis.

The NESD model incorporates redundant sensing technology, allowing for notification that the sensor needs to be replaced before it might fail (maintenance mode), eliminating operational downtime.

The NESD model pressure switch/transducer comes standard with one digital output (NPN or PNP), optional analog output, operates from 10.5 to 28 VDC, and is IP67 certified.

How to Order (Example: Part Number: NESD - 3D1 - 0050/ES) NESD 0050 D1 ES 3 **Media Connection** Version **Pressure Range Electrical Options** ES M12 (5-pin) 3 1/4" NPT Male D1 1 switch output 0015 1000 with display 0025 2000 9 7/16-20 UNF D2 2 switch outputs 0050 3000

0100

0250

0500

0750

**

** Consult factory for further OEM options. Pressure ranges and outputs listed above are quick ship versions.

with display

D3 1 analog output,

with display

1 switch output

Specifications may change without notice. The information we supply is believed to be accurate and reliable as of this printing. However, we assume no responsibility for its use. While we provide application assistance personally, through our literature and the Nason website, it is up to the customer to determine the suitability of the product in the application.

4000

5000

6000

010K

Performance

Accuracy: Overange Protection: Pressure Range: Burst Pressure: Pressure Cycles: Update Time:

Environmental Data

Compensated Temperatures: Operating Temperatures: Storage: TEB: Long Term Drift: Shock: Vibration: EMI/FRI Protection: Rating:

Mechanical Configuration

Pressure Connections: Wetted Material: Electrical Connection: Case:

Electrical Data

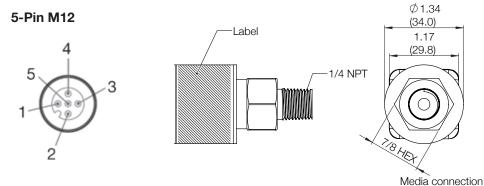
Power Supply: Output:

Field Programmable: Output Impedance: Current Consumption:

Output Noise: Reverse Polarity Protection:

For best performance use shielded cables. Mating connectors and cable assemblies sold separately.

Electrical Connections



5-Pin M12

Pin 1: Power supply: 10.5 VDC to 28 VDC

Pin 2: Digital output #2 (optional) or analog output (optional)

Pin 3: Power supply common

Pin 4: Digital output #1

Pin 5: Maintenance mode output

Dimensions are in inches (mm) and for reference only.

www.mfcp.com

Performance @ 25° C (77° F) 0.5% of max operating pressure 2x Rated Pressure or optional 4x and 10x see ordering chart - up to 10,000 PSI (689 bar) 5x or 20,000 PSI, whichever is less >100 million ≤1msec

-40° to 85° C (-40° to 185° F) -40° to 100° C (-40° to 212° F) -40° to 125° C (-40° to 257° F) 1% BFSL (includes: Non-linearity, Hysteresis and Non-repeatability) 0.2% FS/year (non-cumulative) 50g, 11 ms, 1/2 sine 10g, peak, 20 to 2400 Hz Yes Up to IP67

1/4" NPT Male, 7/16-20 UNF, G1/4 Male
17-4PH stainless steel (for other materials consult factory)
M12 (5-pin)
(housing) 304 stainless steel and high-impact polycarbonate (display)

10.5-28VDC 10.5 VDC to 28 VDC at 250 mA max (PNP) or 200 mA max (NPN) (digital) up to 10 VDC or up to 20 mA (analog) <100 Ohms, Nominal 30 mA at 24V/voltage output 40 mA at 12V/voltage output 50 mA at 24V/voltage output 60 mA at 12V/voltage output <2mV RMS Yes


Transducer **NTBT**

Features

- Connects to smartphones and tablets with BLE (Bluetooth[®] Low Energy)
- Certified Bluetooth® wireless technology
- Pressure ranges from vacuum to 10,000 psi
- Long battery life (proprietary technology)
- 1% standard accuracy with optional 0.25% ultra high accuracy
- Stainless steel and high-impact polycarbonate construction
- Alarm set points
- Secure field programmable naming
- Patent-pending design
- Schrader, NPT, SAE and G 1/4 pressure connection

Description

Another industry first! The first Bluetooth®certified wireless pressure transducer with long battery life and patent-pending design makes the NTBT a perfect fit for many applications for Industrial and Home Automation. Download the free app, install the transducer and wirelessly connect — no confusing wiring to figure out. Choose the NTBT for virtually anywhere you'd like to monitor pressure without the use of wires — from pneumatic systems, mobile hydraulics, residential and commercial applications to water, hydraulic, irrigation, pools, medical and sprinkler systems. Because it is built on Nason proprietary technology, the NTBT ensures high quality and high accuracy with Nason's quick deliveries and low costs.



How to Order (Example: Part Number: NTBT - 03 - 0015 - 2)

Performance

Pressure Accuracy:

Overange Protection: Pressure Range: Burst Pressure: Pressure Cycles: Update Time:

Environmental Data

Compensated Temperatures: Operating Temperatures: Storage: TEB: Long Term Drift: Shock: Vibration: EMI/FRI Protection: Ingress Rating:

Mechanical Configuration

Pressure Connection: Wetted Material:

Case:

Electrical Data

Power Supply:

Battery Removal:

Connection Distance: Compatible Devices: Performance @ 25° C (77° F) 0.25% or 0.2 psi, whichever is greater, 1% BFSL (includes non-linearity, hysteresis, non-repeatability) 2x Rated Pressure see ordering chart - up to 10,000 psi (690 bar) 5x or 20,000 psi, whichever is less >100 million Bluetooth[®] wireless technology (1sec)

-10° to 85° C (14 to 185° F) -40° to 85° C (-40° to 185° F) -40° to 125° C (-40° to 257° F) without battery 3% BFSL (includes: Non-linearity, Hysteresis and Non-repeatability) 0.2% FS/year (non-cumulative) 50g, 11 ms, 1/2 sine 10g, peak, 20 to 2400 Hz Yes IP-67

1/4 NPT Male, 7/16-20 UNF Male, G1/4 Male 17-4PH stainless steel (for other materials consult factory) (housing) 304 stainless steel and high-impact polycarbonate I

3.6V Proprietary replacement battery.

Battery life: 24 months, typical. Battery life is affected by high and low temperatures. If the battery pack is removed, you must wait 90 seconds to reinstall or unit may lock up. 250 feet (line of sight) Software: Android - (Version 4.3 or later) iOS - (Current version and previous one) Hardware: Android - Device supports Bluetooth Smart (Version 4.0 and later) iPad Gen 3 - (released March 16, 2012) iPad Gen 4 - (released November 2, 2012) iPad Mini Gen 1 - (released November 2, 2012) iPad Mini Gen 2 - (released November 12, 2013) iPad Air - (released November 1, 2013) iPhone 5 - (released September 21, 2012) iPhone 5C, 5S - (released September 20, 2013) iPhone 6, 6 Plus - (released September 19, 2014) iPhone 6S, 6S plus - (released Sept 25 2015) iPhone 7, 7 plus - (released Sept 16, 2016) iPhone 8, 8 plus iPhone X, Xs, Xs Max

Transducer NTBT-DL

Features

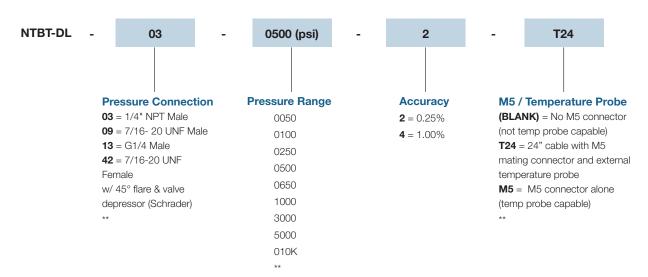
- Connects to smartphones and tablets with BLE (Bluetooth[®] Low Energy)
- Certified Bluetooth® wireless technology
- Pressure ranges from vacuum to 10,000 psi
- Long battery life (proprietary technology)
- 1% standard accuracy with optional 0.25% ultra high accuracy
- Stainless steel and high-impact polycarbonate construction
- Alarm set points
- Secure field programmable naming
- Patent-pending design
- Number of individual logs: from 15,872 to 32,768
- Email logged files from the FREE app

Description

Another Industry First! The first Bluetooth[®] certified wireless pressure transducer with long battery life and patent- pending design makes the NTBT-DL a perfect fit for many applications for Industrial and Home Automation. The NTBT-DL includes data logging capability to save pressure and temperature data that can be emailed and opened in an excel spread sheet. Download the free app, install the transducer and wirelessly connect - no confusing wiring to figure out. From HVAC in marine, campers, motorhomes, residential and commercial applications to water, hydraulic, irrigation, pools, medical and sprinkler systems or anywhere you need to monitor pressure without the need of wires.

CE

Because it is built on Nason proprietary technology, the NTBT-DL ensures high quality and high accuracy with quick deliveries, and low costs.



How to Order (Example: Part Number: NTBT-DL - 03 - 0500 - 2 - T24)

Performance Pressure Accuracy:

Temperature Accuracy: Overange Protection: Pressure Range: Burst Pressure: Pressure Cycles: Update Time:

Environmental Data

Compensated Temperatures: Operating Temperatures: Storage: TEB: Long Term Drift: Shock: Vibration: EMI/FRI Protection: Ingress Rating: Approvals:

Mechanical Configuration

Pressure Connection:

Wetted Material:

Case:

Electrical Data Power Supply:

Battery Removal:

Connection Distance: Compatible Devices: Performance @ 25° C (77° F) 0.25% or 0.2 psi, whichever is greater, 1% BFSL (includes non-linearity, hysteresis, non-repeatability) $\pm 1^{\circ}$ C 2x Rated Pressure see ordering chart - up to 10,000 psi (690 bar) 5x or 20,000 psi, whichever is less >100 million Bluetooth[®] wireless technology (1sec)

-10° to 85° C (14 to 185° F)
-40° to 85° C (-40° to 185° F)
-40° to 125° C (-40° to 257° F) without battery
3% BFSL (includes: Non-linearity, Hysteresis and Non-repeatability)
0.2% FS/year (non-cumulative)
50g, 11 ms, 1/2 sine
10g, peak, 20 to 2400 Hz
Yes
IP-67
CE

1/4 NPT Male, 7/16-20 UNF Male, G1/4 Male, 7/16-20 UNF Female w/45° flare & valve depressor
17-4PH stainless steel
(for other materials consult factory)
(housing) 304 stainless steel and high-impact polycarbonate I

3.6V Proprietary replacement battery. Battery life; 24 months, typical. Battery life is affected by high and low temperatures. If the battery pack is removed, you must wait 90 seconds to reinstall or unit may lock up. 250 feet (line of sight) Software: Android - (Version 4.3 or later) iOS - (Current version and previous one) Hardware: Android - Device supports Bluetooth Smart (Version 4.0 and later) iPad Gen 3 - (released March 16, 2012) iPad Gen 4 - (released November 2, 2012) iPad Mini Gen 1 - (released November 2, 2012) iPad Mini Gen 2 - (released November 12, 2013) iPad Air - (released November 1, 2013) iPhone 5 - (released September 21, 2012) iPhone 5C, 5S - (released September 20, 2013) iPhone 6, 6 Plus - (released September 19, 2014) iPhone 6S, 6S plus - (released Sept 25 2015) iPhone 7, 7 plus - (released Sept 16, 2016) iPhone 8, 8 plus iPhone X, Xs, Xs Max

Data Logging

Measurement Intervals:	Fill Until Full: 50ms, 500ms, 1 sec, 5 sec, 10 sec, 30 sec, 1 min, 5 min, 10 min, 20 min, 30 min, 1 hr, 1 day
	FIFO: 500ms, 1 sec, 5 sec, 10 sec, 30 sec, 1 min, 5 min, 10 min, 20 min, 30 min, 1 hr, 1 day
Recording Temperature:	External temperature probe required to record temperature data
Storage Modes:	Fill Until Full: When memory is full, recording will stop
	FIFO (First in/First out): When memory is full, recording will start over from the beginning replacing the first recordings with the latest moving forward

Features

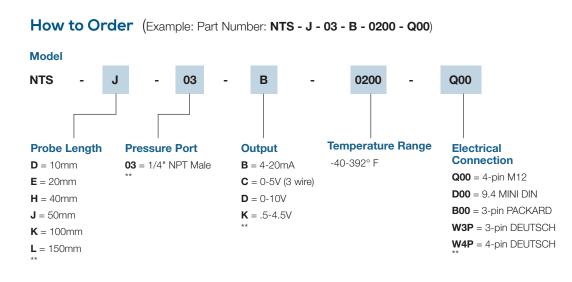
- Low cost
- Excellent long-term stability
- Wide temperature measurement range
- Industry standard analog outputs
- 316 stainless steel wetted parts
- 1% accuracy
- OEM tested and approved
- Voltage and current outputs

Application

- Hydraulic/Mobile hydraulic
- Automated systems
- Energy and water management
- Anywhere accurate temperature measurement of fluids is required

Description

The NTS series temperature transducer is built using dependable thermistor-based sensing technology with industry standard voltage or current outputs. Perfect for a wide range of applications, this solution is ideal for communicating accurate temperature measurements to panel mount displays, PLC's or data acquisition systems.



** Consult factory for further OEM options.

Input

Supply Voltage / (Output):

8-28 VDC (0-5V, 4-20mA) 5 VDC (0.5-4.5V) 12-36 VDC (0-10V)

Performance

Accuracy:	1% FS
Stability:	0.2% FS
Measuring Temperature Range:	-40 to 200° C (-40 to 392° F)
Operating Temperature Range:	-40 to 85° C (-40 to 185° F)
Max Continuous Temperature:	250° F
Current Consumption:	23mA for 4-20mA
	8mA for 0-5V
	11mA for 0-10V
Max Pressure for 6 mm Diameter F	Probe: 300 bar

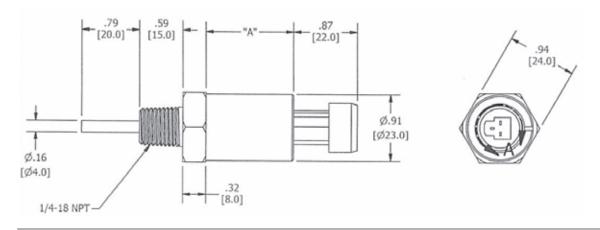
Max Pressure for 8 mm Diameter Probe: 500 bar

Mechanical Configuration

Probe Lengths:
Process Connection:
Electrical Connection:
Ingress Rating:
Housing:
Wetted Parts:

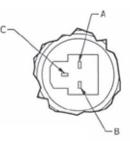
10mm, 20mm, 40mm, 50mm, 100mm, 150mm ¼ NPT (standard) * 4-pin M12 * IP67 with standard M12 cable 304 stainless steel 316SS

For best performance, use shielded cables. Mating cable assemblies sold separately. * Consult factory for further OEM options.



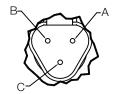
Electrical Connections

Output	Signal	Function	Pin
K	0.5-4.5V	Com	А
С	0-5V	Supply V +	В
D	0-10V	Output +	С
В	4-20mA	Output	А
		Supply V +	В



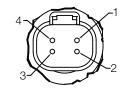
NOTES: 1. "A" dimension = 1.20 [30.5] when temp rating is less than 200°F. 2. "A" dimension = 1.70 [43.2] when temp rating is greater than 200°F.

W3P Connector



ELECTRICAL CONNECTIONS		
SIGNAL	FUNCTION	PIN
0-5V	SUPPLY V	А
	OUTPUT +	В
	COM	С
	SUPPLY V	А
4-20mA	N/C	В
	OUTPUT +	С

W4P Connector



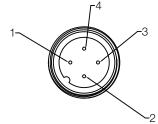
ELECTRICAL CONNECTIONS		
SIGNAL	FUNCTION	PIN
0-5V	COM	1
	SUPPLY V+	2
	N/C	3
	OUPUT +	4
4-20mA	OUTPUT +	1
	SUPPLY +	2
	N/C	3
	N/C	4

3 PIN Packard Connector for B00 Option



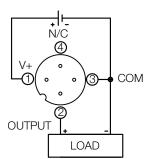
ELECTRICAL CONNECTIONS			
SIGNAL	FUNCTION	PIN	
0-5V	COM	А	
	SUPPLY +	В	
	OUTPUT +	С	
	OUTPUT	А	
4-20mA	SUPPLY +	В	

M12 4 PIN Connector for Q00 Option

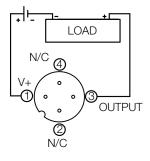


ELECTRICAL CONNECTIONS		
SIGNAL	FUNCTION	PIN
0-5V	SUPPLY V+	1
	OUPUT	2
	COM	3
	N/C	4
4-20mA	SUPPLY V+	1
	N/C	2
	OUPUT	3
	N/C	4

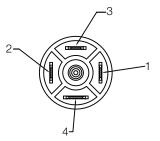
0-5VDC OUTPUT



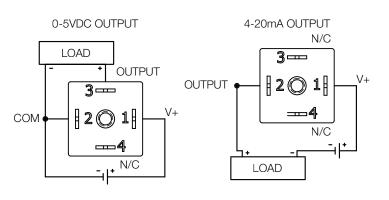




9.4 DIN Connector for DOO Option



ELECTRICAL CONNECTIONS			
SIGNAL	FUNCTION	COLOR	PIN
0-5V	+POWER SUPPLY	RED	1
	-COMMON	BLACK	2
	OUTPUT	WHITE	3
	*DIGTAL OUTPUT	GREEN	4
4-20mA	+POWER SUPPLY	RED	1
	OUTPUT	BLACK	2
	N/C	N/C	3
	N/C	N/C	4
	*(OPTIONAL		



9.4mm DIN Cable Assembly

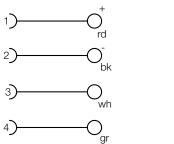


1. RED

2. BLACK

3. WHITE

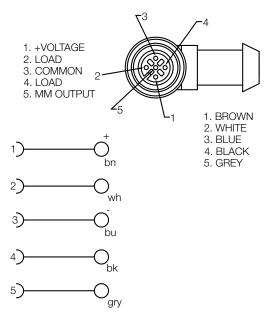
4. GREEN



PART #	* = LENGTH
NTC91	1 METER
NTC93	3 METERS

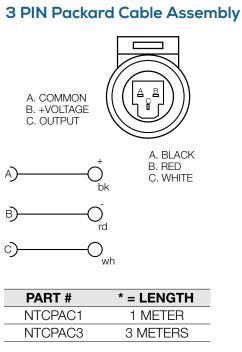
CABLE: PUR - 4 X 22AWG SHIELDED

M12, 5 PIN IP67K Cable Assembly



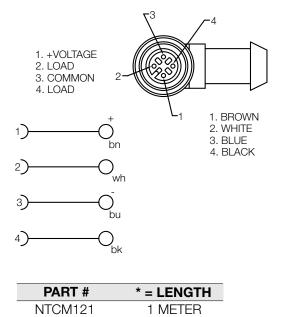
PART #	* = LENGTH
NTCM1251	1 METER
NTCM1253	3 METERS

CABLE: PVC - 5 X 22AWG SHIELDED



CABLE: PVC - 4 X 22AWG

M12, 4 PIN IP69K Cable Assembly



NTCM123	3 METER
CABLE: PUR - 4	X 22AWG SHIELDED

Diaphragm Compatibility

Media	Buna	EP	Viton
Acetic Acid		•	
Acetone		•	
Acetylene	•		
Air	•		
Alcohols	•		
Alkalies (Weak)	•		
Alkalies (Strong)		•	
Ammonia (Anhydrous)	•		
Ammonia (Hydroxide)		•	
Asphalt			•
Automotive Oils	•		
Beer	•		
Benzene			•
Boric Acid	•		
Brake Fluid		•	
Bunker Oil	•		
Butane	•		
Butyl Cellosolve		•	
Carbon Dioxide	•		
Carbon Monoxide	•		
Cellube		•	
Chiorobenzene			•
Citric Acid	•		
Coke Oven Gas			•
Coolanol	•		
Diesel Fuels	•		
Di-Ester Lube (MIL-L-7808)			•
Dowtherm A&E		•	
Ethanol	•		
Ether		•	
Ethylene	•		
Ethylene Glycol	•		
Freon 11, 12, 112, 114	•		
Freon 22		•	
Fyrquel		•	
Fuel Oil	•		
Gasoline	•		
Glycerin	•		
Helium	•		
Hexane	•		

Media	Buna	EP	Viton
Hydraulic Oil (PET Base)	•		
Hydrocarbons	•		
Hydrogen	•		
Hydrogen Sulphide		•	
Isopropanol		•	
JP-3-6	•		
Kerosene	•		
LPG	•		
Lube Oil (PET base)	•		
Methanol	•		
MEK		•	
Mineral Oil	•		
Motor Oils	•		
Naptha		•	
Natural Gas	•		
Nitric Acid		•	
Nitrogen	•		
Oleum Spirits			•
Oxygen	•		
Ozone		•	
Crude Oil	•		
Phosphoric Acid			•
Propane	•		
Propanol	•		
Pydraul		•	
Shell Iris 902	•		
Silicone Greases	•		
Silicone Oils	•		
Skydrol 500 & 7000		•	
Soap Solutions	•		
Steam Below 320°F		•	
Stoddard Solvent	•		
Sulfuric Acid			•
Tolulene			•
Transmission Fluid A	•		
Trisodium Phosphate	•		
Turpentine	•	•	
Water to 220°F (104°C)	•		
Water to 302°F (150°C)		•	

Other diaphragm materials are available. Consult factory for stock.

°C	°F	°C	°F	°C	°F	°C	°F	°C	°F
40	104.0	62	143.6	84	183.2	106	222.8	128	262.4
41	105.8	63	145.4	85	185.0	107	224.6	129	264.2
42	107.6	64	147.2	86	186.8	108	226.4	130	266.0
43	109.4	65	149.0	87	188.6	109	228.2	131	267.8
44	111.2	66	150.8	88	190.4	110	230.0	132	269.6
45	113.0	67	152.6	89	192.2	111	231.8	133	271.4
46	114.8	68	154.4	90	194.0	112	233.6	134	273.2
47	116.6	69	156.2	91	195.8	113	235.4	135	275.0
48	118.4	70	158.0	92	197.6	114	237.2	136	276.8
49	120.2	71	159.8	93	199.4	115	239.0	137	278.6
50	122.0	72	161.6	94	201.2	116	240.8	138	280.4
51	123.8	73	163.4	95	203.0	117	242.6	139	282.2
52	125.6	74	165.2	96	204.8	118	244.4	140	284.0
53	127.4	75	167.0	97	206.6	119	246.2	141	285.8
54	129.2	76	168.8	98	208.4	120	248.0	142	287.6
55	131.0	77	170.6	99	210.2	121	249.8	143	289.4
56	132.8	78	172.4	100	212.0	122	251.6	144	291.2
57	134.6	79	174.2	101	213.8	123	253.4	145	293.0
58	136.4	80	176.0	102	215.6	124	255.2	146	294.8
59	138.2	81	177.8	103	217.4	125	257.0	147	296.6
60	140.0	82	179.6	104	219.2	126	258.8	148	298.4
61	141.8	83	181.4	105	221.0	127	260.6	149	300.2

Temperature Conversions - [Formula $^{\circ}C = 5/9$ ($^{\circ}F - 32^{\circ}$) $^{\circ}F = (9/5 {}^{\circ}C) + 32^{\circ}$]

Pressure Conversion Formulas

Into > Multiply by To Convert	PSI	H2O (15°C)	mmHg (0°C)	"Hg (0°C)	Millibar	Bar	Kg/Cm2	kPa
PSI	•	27.70	51.71	2.036	68.95	0.06895	0.07031	6.895
"H2O (15°C)	0.03609	•	1.867	0.07349	2.489	0.002489	0.002538	0.249
mmHg (0°C)	0.01934	0.5357	•	0.03937	1.3333	0.0013333	0.0013596	0.113
"Hg (0°C)	0.4912	13.61	25.40	•	33.86	0.03386	0.03453	3.386
Millibar	0.0145	0.4018	0.750062	0.02953	•	0.001	0.0010197	0.09998
Bar	14.50	401.8	750.062	29.53	1000	•	1.0197	99.98
Kg/Cm2	14.22	394.05	735.559	28.96	980.7	0.9807	•	98.05
kPa	0.145	4.016	7.519	0.2953	10.002	0.010	0.0102	•

Glossary of Terms

Snap-Action Switches

Nason uses only the highest quality snap-action electrical switches which insures a positive, instantaneous electrical contact under all operating conditions. Nason electrical switches are UL, CSA, CE, and military listed. Ask about our new environmentally sealed snap-action switch.

Diaphragms

Nason pressure switches incorporate elastomer diaphragms to provide a positive media seal. Nitrile is the material of choice for most applications. Ethylene propylene, fluorocarbon, fluorosilicon, and neoprene are readily available for specific applications.

Differential

A distinct change in pressure (or temperature for temperature switches) is necessary to reset a Nason snap-action switch to its original electrical state. This feature prevents "searching" and maximizes switch and system life. Catalog ranges are typical mid-range and can be varied with special construction.

Electrical Connections

A wide variety of electrical connectors are readily available for most applications. Screw terminals, wire leads, blades, studs, conduit, automotive DIN and military connectors are stock items.

Media Connections

Nason's offering of media connections is unmatched in the industry. NPT, BSP, SAE, JIS, DIN, MS and many others are readily available.

Electrical Circuits

A unique variety of electrical contact arrangements allows the system designer to achieve complex logic at minimal cost. Contact arrangements up to form ZZ and isolated dual set points are available.

Electrical Rating

Most Nason switches are available in a nominal 5 or 10 AMP rating. Gold plated contacts for low current and 25 AMP ratings are also available.

Life

The operational life of a Nason switch is normally in excess of one million cycles. Operating life depends on many variables, and specific tests should be run if marginal conditions exist.

Application

Nason switches are used successfully in a great variety of pneumatic and hydraulic applications. Military vehicles and equipment, aviation, marine, machine tools, farm and construction equipment, process equipment, medical equipment, and industrial machinery are typical applications.

Customization

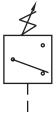
Nason has the experience and willingness to customize any switch to meet specific application requirements. Special media connections, electrical connections, circuitry and construction materials can be designed and produced as needed.

Installation Torques

Pressure Switch - 10 ft lbs Temperature Switch - 14-15 ft lbs.

Circuitry

Adjustable Pressure Switch Component Symbol



Fixed Pressure Switch Component Symbol



ELECTRICAL CONNECTION OPTIONS MORE THAN THE COMPETITION

Nason knows that your designs are used in all types of applications imaginable, so we want to make sure you have a choice of how you configure electrical connections. We offer you a wide and growing selection of connections, and if you want something else, just ask our design engineers for it.



ł

Screw Terminals #8 - 32



DIN Connector Pin Assignments: M12 Connector Pin Assignments: **#1** – Common #1 - Common

#2 – Normally Closed

#2 - Not Used

www.mfcp.com

#3 - Normally Open

#3 - Normally Open

#4 - Not Used **#4** – Normally Closed