

PROCO 7 D

The PROCO Series 700 *ProFlex*[™] Rubber Check Valves are a cost effective way to control back pressures from sewage treatment plants, outfalls and tidal operations. They are a fully passive flow device requiring neither maintenance nor any outside sources of power or manual assistance to operate.

The PROCO Series 700 *ProFlex*[™] Check valves are offered as direct replacements for ineffective and maintenance ridden flap type check valves, commonly known to seize, rust and bind in unwanted positions. Unlike flap type valves, the *ProFlex*[™] rubber check valves will handle large obstructions without jamming or having swing gates binding open. Specify the PROCO Series 700 *ProFlex*[™] rubber check valves to provide backflow protection from (1) Sewage slurries, (2) Outfalls to ocean fronts from heavy rainfall activity, (3) Prevention from land erosion due to back flow conditions, (4) Protection from saltwater to fresh water ponds and catch basins and numerous other water based applications. Our history in the manufacture of rubber piping products dates back to 1930. When an engineered solution is needed to solve a piping or backflow problem, call PROCO.

The PROCO Series 700 *ProFlex*[™] Rubber Check valves are available in a Flanged (Style 710 or 720), Sleeved (Style 730 or 740), Jacketed (Style 750). Inline orifice (style 770/780), or low headloss in-line (Style 790)

• **Style 710: Flanged**: Designed to bolt directly to existing flanges or new installations, flanges are drilled to ANSI 125/150# standard. Other drilling standards are also available upon request. The style 710 can be installed in either vertical or horizontal applications.

• Style 711/731 Flanged/Slip-on Slope Bottom Check Valves:

Designed for installation on pre-existing or new pipe lines such as manholes, outfalls, vaults, where the outfall invert of the pipe is close to the floor of the manhole or outfall. Can be engineered into the pipe layout with little concern for outfall clearance due to its "low slope" design.

• **Style 720: Flanged In-line**: Designed to fit directly inside of an existing pipe. Supplied with a flat face rubber flange which allows installation between existing pipe flanges eliminating the requirement for a valve body. Flanges are drilled to ANSI 125/150# standard. Other drilling standards are also available upon request.

Table 1: Available Materials • Temperatures

For Specific Elastomer Recommendations, See: **PROCO™ "Chemical To Elastomer Guide"**

PROCO Material Codes	Cover ^{1, 2} Elastomer	Tube Elastomer	Op	ximum erating p. °F (°C)	F.S.A. Material Class
BB EE	Chlorobutyl EPDM	Chlorobutyl EPDM	250° 250°	(121°) (121°)	STD. III STD. III
NH	Neoprene	CSM	212°	(100°)	STD. II
NN	Neoprene	Neoprene	225°	(107°)	STD. II
NN-NSF61 ³	Neoprene	Neoprene	225°	(107°)	STD. II
PP	Nitrile	Nitrile ³	225°	(107°)	STD. II
NR	Neoprene	Natural Rubber	180°	(82°)	STD. I

Notes: ProFlex™ is a trademark of PROCO Products, Inc.

All products are reinforced with polyester tire cord.

1. Check Valve "cover" can be CSM coated on special order.

2. Styles with Neoprene covers meet all requirements of U.S.C.G.

3. NN-NSF/61 UL Classified Water Quality

• **Style 730: Sleeve Type**: Designed to easily slip over an existing pipe, and is affixed with heavy-duty stainless steel clamps. Can be installed in either a vertical or horizontal application.

• **Style 740: Slip In-Inline**: Designed to slip directly inside of an existing pipe. Supplied with a stainless steel expandable clamp to secure it in place.

• **Style 750: Jacketed**: Designed with a full metal enclosure which allows easy installation in existing piping systems. Utilizes the Style 710 as the check valve.

• **Style 770/780: Wafer Style**: Designed with a metal or plastic orifice plate and a rubber disk , this valve is an ideal valve to provide high back pressure capability on clean water applications.

• **Style 790: Low Headloss In-Line**: Designed as an all one piece constructed valve, the Style 790 is one of lowest headloss valves on the market. A passive flow device insuring no delamination.

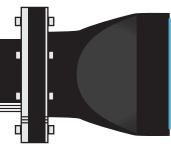
ELASTOMERS: All of the PROCO Series 700 *ProFlex*™ Rubber Check Valves are available in a various selection of elastomers including NSF61/ANSI 6. Product certified under UL20160711-MH47689.

The PROCO Series 700 *ProFlex*™ Rubber Check Valves will not freeze or deform and function solely on the inlet and back pressures which will be present in each application.

Each valve is carefully constructed using the finest of engineered materials and some of the most experienced rubber technicians in the industry. All check valves are engineered in precise detail to ensure proper operation and will provide years of unhindered operation and trouble free service.

Benefits of the PROCO Series 700 ProFlex™ Rubber Check Valves:

- All rubber construction resists abrasive slurries
- Barnacle resistant Neoprene is standard construction, with NSF61 valves also available.
- Very quiet operation with no water hammer
- Its unique design prevents backflow
- Negligible maintenance and energy costs
- Will not warp or freeze
- Quick interchange with any flap type check valve
- Available in sizes 1"- 96"
- Available with special I.D to suit concrete pipe.



PROCO Office hours are: 5:30 am to 5:15 pm (PST) • Monday thru Friday







Proco **711** ProFlex[™] Flanged Slope Bottom Check Valves

Covered by US Patent Number 11,221,081



ProFlex™ Slip-on Rubber Check Valves





ProCo **731** ProFlex[™] Slip-on Slope Bottom Check Valves Covered by US Patent Number 11,221,081



ProFlex™In-line Flanged Rubber Check Valves





Proco 740

ProFlex™Slip-in Style In-line Rubber Check Valves

Proco 750 Style 750 ProFlex[™] Jacketed In-line Flanged Rubber Check Valves





Proco **770** Style **ProFlex™Wafer**

ProFlex™ Wafer Style In-line Rubber Check Valves



ProFlex™Wafer Style In-line Flanged Rubber Check Valves







ProFlex™ Low Headloss In-line Rubber Check Valves

PROCO 71 0 STYLE 7 ProFlex[™] Flanged Rubber Check Valves

The ProFlex™ 710 is a full port, concentric design Rubber Duckbill Check Valve. The ProFlex™ 710 Rubber Duckbill Check Valves can be supplied with many different flange drilling configurations, including square or rectangular flanges to suit problematic sluice gate or flap gate replacements.

The unique advantage to this valve is its very low 1"-2" (25mm-50mm) cracking pressure and is often referred to as the lowest head loss valve in the industry.

All **ProFlex™710** Rubber Duckbill Check Valves are supplied with 316ss retaining rings and can also be supplied with 304ss, Galvanized, Epoxy coated or FRP material if required.

The **ProFlex™710** Rubber Duckbill Check Valves come standard with ANSI 125/150 flange drilling and can also be supplied with DIN, JIS, BS or AS flange patterns.

ProFlex Style: 710

All **ProFlex™710** Rubber Duckbill Check Valves are also available from inventory in a Standard Rated (SR) design up to 24in (600mm), and can also be custom manufactured to meet specific head and back pressures.

For higher pressure/vacuum requirements, the **ProFlex™710** Rubber Duckbill Check Valves can also be manufactured using a unique Internal Vaccum Supports (IVS) design which is homogeneous to the inner reinforced layers of the valve allowing a full flow with no obstructions and yet providing excellent anti-inversion features.

				ng • Weigl			Channel	and Duilli			710				
PIPE	INAL ¹ E SIZE / (mm)	L	ength n / (mm)	ns for PROCO Duckbill Inch /	Height		ge 0.D. / (mm)	Bolt	ng for PRC Circle ' (mm)	No. of Holes	Size of Inch /		103/(KU3/		
1	(25)	6	(130)	2.60	(66)	4.25	(108.0)	3.13	(79.4)	4	0.625	(15.9)	2.0	(0.91)	
1.5	(40)	7	(153)	3.20	(82)	5.00	(127.0)	3.88	(98.4)	4	0.625	(15.9)	2.50	(1.14)	
2	(50)	7	(168)	3.90	(98)	6.00	(152.4)	4.75	(120.7)	4	0.750	(19.1)	5.00	(2.27)	
2.5	(65)	8	(188)	5.10	(130)	7.00	(177.8)	5.50	(139.7)	4	0.750	(19.1)	6.00	(2.73)	
3	(80)	9	(216)	5.50	(140)	7.50	(190.5)	6.00	(152.4)	4	0.750	(19.1)	8.00	(3.63)	
4	(100)	11	(262)	7.40	(187)	9.00	(228.6)	7.50	(190.5)	8	0.750	(19.1)	11.00	(4.99)	
5	(125)	12	(293)	9.40	(240)	10.00	(254.0)	8.50	(215.9)	8	0.875	(22.2)	13.00	(5.90)	
6	(150)	13	(326)	10.50	(267)	11.00	(279.4)	9.50	(241.3)	8	0.875	(22.2)	17.00	(7.72)	
8	(200)	15	(380)	13.70	(349)	13.50	(342.9)	11.75	(298.5)	8	0.875	(22.2)	27.00	(12.25	
10	(250)	18	(455)	17.30	(440)	16.00	(406.4)	14.25	(362.0)	12	1.000	(25.4)	40.00	(18.15	
12	(300)	21	(517)	20.50	(520)	19.00	(482.6)	17.00	(431.8)	12	1.000	(25.4)	53.00	(24.05	
14	(350)	24	(600)	24.20	(615)	21.00	(533.4)	18.75	(476.3)	12	1.150	(28.6)	64.00	(29.04	
16	(400)	25	(617)	27.60	(700)	23.50	(596.9)	21.25	(539.8)	16	1.150	(28.6)	93.00	(42.19	
18	(450)	27	(676)	31.10	(790)	25.00	(635.0)	22.75	(577.9)	16	1.250	(31.8)	135.00	(49.44	
20	(500)	30	(742)	32.30	(820)	27.50	(698.5)	25.00	(635.0)	20	1.250	(31.8)	155.00	(61.24	
24	(600)	39	(966)	38.60	(980)	32.00	(812.8)	29.50	(749.3)	20	1.375	(34.9)	235.00	(70.31	
28	(700)	42	(1060)	44.90	(1140)	36.50	(927.1)	34.00	(863.6)	28	1.375	(34.9)	420.00	(106.60	
30	(750)	44	(1097)	49.20	(1250)	38.75	(984.3)	36.00	(914.4)	28	1.375	(34.9)	565.00	(190.52	
32	(800)	45	(1140)	51.60	(1310)	41.75	(1060.5)	38.50	(977.9)	28	1.625	(41.3)	595.00	(256.29	
36	(900)	53	(1337)	59.40	(1510)	46.00	(1168.4)	42.75	(1085.9)	32	1.625	(41.3)	725.00	(269.90	
40	(1000)	54	(1353)	65.70	(1670)	50.75	(1289.1)	47.25	(1200.2)	36	1.625	(41.3)	845.00	(328.86	
42	(1050)	57	(1428)	67.30	(1710)	53.00	(1346.2)	49.50	(1257.3)	36	1.625	(41.3)	915.00	(383.29	
48	(1200)	64	(1613)	75.20	(1910)	59.50	(1511.3)	56.00	(1422.4)	44	1.625	(41.3)	1035.00	(415.05	
54	(1350)	68	(1726)	83.10	(2110)	66.25	(1682.8)	62.75	(1593.9)	44	2.000	(50.8)	1165.00	(469.48	
60	(1500)	74	(1875)	85.00	(2160)	73.00	(1854.2)	69.25	(1759.0)	52	2.000	(50.8)	1255.00	(569.27	
72	(1800)	87	(2197)	111.40	(2830)	86.50	(2197.1)	82.50	(2095.5)	60	2.000	(50.8)	1590.00	(721.22	

Notes: Higher back pressures can be provided by using internal vacuum supports and/or engineered Hi-Tensile reinforcement, contact PROCO.

1. Dimensions are approximate and may change due to pipe dimension changes, inlet, back pressures and flow rates.

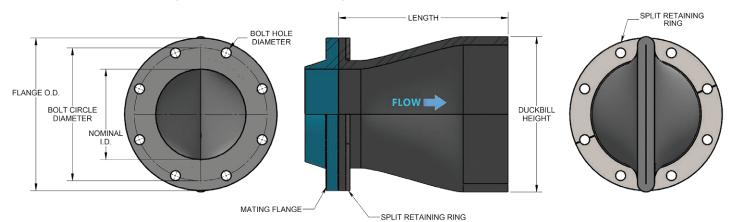
2.Larger sizes available upon request.



Available Elastomers

Neoprene (Barnacle and Algae Resistant), NSF/ANSI Standard 61, EPDM, Nitrile, Natural Rubber, CSM and Chlorobutyl.

Detail of the *ProFlex*[™] Flanged Rubber Check Valve; Style 710







The **Proco Style 711 ProFlex™** check valves are engineered for installation on pre-existing pipe lines such as manholes, outfalls, vaults, where the outfall invert of the pipe is close to the floor of the manhole or outfall. When a new installation is being designed, the 711 valves can be engineered into the pipe layout with little concern for outfall clearance due to its "low slope" design.

The new Style 711 check valves allow the valves to be installed without any costly and labor intensive changes to the existing structure. The 711 is engineered to crack open at 1-2" of head pressure and with its unique engineered sloping bottom, the valve ensures zero potential for standing water. With its all elastomer design, the valve can be installed without concern for the future seizing or rusting which can cause premature failure and maintenance issues.

How Does it Work?

PROC

The advantage to the Style 711 is the sloping bottom which has been developed to offset the issues commonly affiliated with other flat bottom valves which often entrap solids and flows due to its design. The 711 has been carefully designed to prevent this issue and has a minimal slope which allows complete drainage yet still ensures easy installs on minimal clearance areas.

The Style 711 has been engineered to provide a full port which is important in dealing with headloss and jet velocities. The valve is manufactured with 100% algae and barnacle resistant rubber and is also 100% fire resistant.

Advantages:

- Unique bottom slope design ensures 100% drainage
- Installs in flat outfall designs
- Available in both flanged and slip-on design
- An excellent choice for manholes and outfall installation
- Ensures sealing from rubbish and small solids

Materials of Construction

Neoprene, ANSI/NSF-61 certified product elastomers, EPDM and other elastomers available.

Other materials also available. Please contact Proco.

Mounting Clamps or Retaining Rings

304 or 316 Stainless Steel

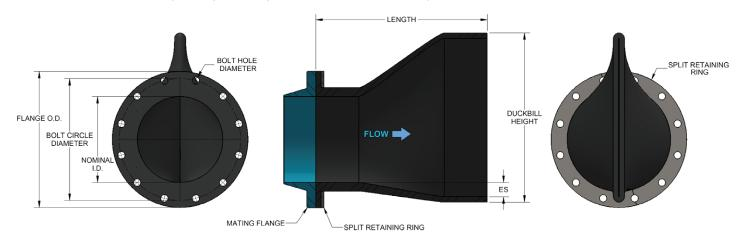
Table 3: Sizes • Dimensions • Weights													
NOM	INAL			Standard Di	imensions				2 117 2				
PIPE Inch /			igth (mm)	Duckbil Inch /		Eccentric S Inch /			GHT ² (kgs)				
4	(100)	10.9	(279)	8.8	(224)	1.0	(25)	15	(6.80)				
6	(150)	17.9	(454)	14.8	(375)	2.0	(50)	23	(10.43)				
8	(200)	19.8	(504)	17.7	(450)	2.0	(50)	36	(16.33)				
10	(250)	21.8	(554)	20.5	(520)	2.0	(50)	52	(23.59)				
12	(300)	24.0	(609)	23.6	(600)	2.0	(50)	53	(24)				
14	(350)	25.9	(659)	26.4	(670)	2.0	(50)	64	(29)				
16	(400)	27.9	(709)	29.9	(760)	2.0	(50)	93	(42.2)				
18	(450)	29.7	(754)	33.1	(840)	2.0	(50)	135	(61.2)				
20	(500)	31.7	(804)	36.2	(920)	2.0	(50)	155	(70.3)				
24	(600)	37.6	(955)	42.9	(1090)	2.0	(50)	235	(106.6)				
30	(750)	45.7	(1160)	54.7	(1390)	3.0	(75)	565	(256.3)				
36	(900)	52.8	(1340)	65.7	(1670)	3.0	(75)	725	(328.9)				
42	(1050)	54.3	(1380)	70.1	(1780)	3.0	(75)	915	(415)				
48	(1200)	62.2	(1580)	80.7	(2050)	4.0	(100)	1035	(469.5)				
54	(1350)	65.0	(1650)	86.6	(2200)	4.0	(100)	1165	(528.4)				
60	(1500)	66.9	(1700)	94.5	(2400)	4.0	(100)	1255	(569.3)				
72	(1800)	76.8	(1950)	114.2	(2900)	4.0	(100)	1590	(721.2)				

Notes: Higher back pressures can be provided by using internal vacuum supports and/or engineered Hi-Tensile reinforcement, contact PROCO. 1. Dimensions are approximate and may change due to pipe dimension changes, inlet, back pressures and flow rates.

2.Larger sizes available upon request.



Detail of the *ProFlex*[™] Flanged/Slip-On Slope Bottom Check Valve; Style 711





The ProFlex™ Slope-Bottom Style 711 & 731 Check Valves are covered by US PATENT NUMBER 11,221,081

> (800) 344-3246 sales@procoproducts.com





The **Proco Style 731 ProFlex™** check valves are engineered for installation on pre-existing pipe lines such as manholes, outfalls, vaults, where the outfall invert of the pipe is close to the floor of the manhole or outfall. When a new installation is being designed, the 731 valves can be engineered into the pipe layout with little concern for outfall clearance due to its "low slope" design.

The new Style 731 check valves allow the valves to be installed without any costly and labor intensive changes to the existing structure. The 731 is engineered to crack open at 1-2" of head pressure and with its unique engineered sloping bottom, the valve ensures zero potential for standing water. With its all elastomer design, the valve can be installed without concern for the future seizing or rusting which can cause premature failure and maintenance issues.

How Does it Work?

The advantage to the Style 731 is the sloping bottom which has been developed to offset the issues commonly affiliated with other flat bottom valves which often entrap solids and flows due to its design. The 731 has been carefully designed to prevent this issue and has a minimal slope which allows complete drainage yet still ensures easy installs on minimal clearance areas. The Style 731 has been engineered to provide a full port which is important in dealing with headloss and jet velocities. The valve is manufactured with 100% algae and barnacle resistant rubber and is also 100% fire resistant.

Advantages:

- Unique bottom slope design ensures 100% drainage
- Installs in flat outfall designs
- Available in both flanged and slip-on design
- An excellent choice for manholes and outfall installation
- Ensures sealing from rubbish and small solids

Materials of Construction

Neoprene, ANSI/NSF-61 certified product elastomers, EPDM and other elastomers available.

Other materials also available. Please contact Proco.

Mounting Clamps or Retaining Rings

304 or 316 Stainless Steel

Table 4: S	izes • Dime	ensions •	Weights		C 1 1 1						
PIPE	/INAL E SIZE / (mm)	Cuff \ Inch /	Vidth (mm)		standard L ngth / (mm)		ll Height / (mm)		Slope "ES" (mm)		IGHT ² / (kgs)
4	(100)	3.00	(76)	12.8	(326)	8.8	(224)	1.0	(25)	15	(6.80)
6	(150)	4.00	(102)	17.9	(454)	14.8	(375)	2.0	(50)	23	(10.43)
8	(200)	4.00	(102)	19.8	(504)	17.7	(450)	2.0	(50)	36	(16.33)
10	(250)	4.00	(102)	21.8	(554)	20.5	(520)	2.0	(50)	52	(23.59)
12	(300)	6.00	(152)	27.9	(709)	23.6	(600)	2.0	(50)	59	(26.8)
14	(350)	6.00	(152)	29.9	(759)	26.4	(670)	2.0	(50)	76	(34.5)
16	(400)	6.00	(152)	31.9	(809)	29.9	(760)	2.0	(50)	90	(40.8)
18	(450)	6.00	(152)	33.6	(854)	33.1	(840)	2.0	(50)	130	(59)
20	(500)	8.00	(203)	37.5	(952)	36.2	(920)	2.0	(50)	200	(90.7)
24	(600)	8.00	(203)	43.3	(1100)	42.9	(1090)	2.0	(50)	215	(97.5)
30	(750)	10.00	(254)	51.7	(1314)	54.7	(1390)	3.0	(76)	460	(208.7)
36	(900)	10.00	(254)	59.4	(1510)	65.7	(1670)	3.0	(76)	585	(265.4)
42	(1050)	12.00	(305)	61.0	(1550)	70.1	(1780)	3.0	(76)	1075	(487.6)
48	(1200)	12.00	(305)	68.1	(1730)	80.7	(2050)	3.9	(100)	1350	(612.3)
54	(1350)	12.00	(305)	70.9	(1800)	86.6	(2200)	3.9	(100)	1630	(739.4)
60	(1500)	12.00	(305)	75.0	(1905)	94.5	(2400)	3.9	(100)	1715	(777.9)
72	(1800)	12.00	(305)	84.8	(2155)	114.2	(2900)	3.9	(100)	1900	(861.8)

Notes: Higher back pressures can be provided by using internal vacuum supports and/or engineered Hi-Tensile reinforcement, contact PROCO.

1. Dimensions are approximate and may change due to pipe dimension changes, inlet, back pressures and flow rates.

2.Larger sizes available upon request.

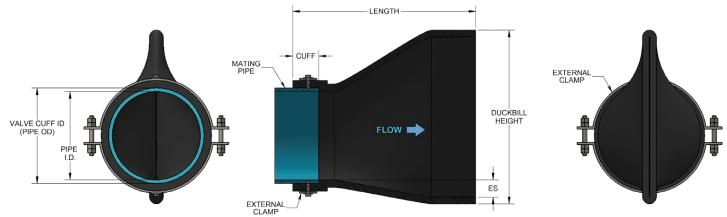
3. Weights are approximate.

7





Detail of the *ProFlex™* Flanged/Slip-On Slope Bottom Check Valve; Style 731



The ProFlex™ Slope-Bottom Style 711 & 731 Check Valves are covered by US PATENT NUMBER 11,221,081







The ProFlex™ 730 Slip-on Rubber Duckbill Check Valve is designed to slip directly over an existing pipe, and is supplied with heavy duty stainless steel clamp(s) to secure it in place. Sizes 1" – 10" utilize T-Bolt clamps and sizes above 10" utilize Bolt-On Clamps for securing.

The **ProFlex™ 730** Slip-on Rubber Duckbill Check Valve can be designed and manufactured to slip over any outside diameter pipe including oval and rectangular configurations.

Tabl	Table 5: Sizes • Weights												
NON	1INAL ¹	Stand	lard Dir	nensi	ons for P	ROCO St	yle 730						
	E SIZE / (mm)	Cuff V Inch /			ngth / (mm)		l Height (mm)		IGHT ² / (kgs)				
1	(25)	1.00	(25)	4	(105)	2.60	(66)	0.5	(0.30)				
1.5	(40)	1.00	(25)	5	(128)	3.20	(82)	0.75	(0.40)				
2	(50)	2.00	(38)	6	(156)	3.90	(98)	2.5	(1.20)				
2.5	(65)	2.00	(51)	7	(189)	5.10	(130)	3	(1.40)				
3	(80)	3.00	(76)	10	(242)	5.50	(140)	5	(2.30)				
4	(100)	3.00	(76)	12	(308)	7.40	(187)	7	(3.20)				
5	(125)	3.00	(76)	13	(339)	9.40	(240)	10	(4.60)				
6	(150)	4.00	(102)	18	(395)	10.50	(267)	12	(5.50)				
8	(200)	4.00	(102)	18	(452)	13.70	(349)	20	(9.10)				
10	(250)	4.00	(102)	21	(527)	17.30	(440)	33	(15.00)				
12	(300)	6.00	(152)	26	(669)	20.50	(520)	59	(26.80)				
14	(350)	6.00	(152)	30	(733)	24.20	(584)	76	(34.50)				
16	(400)	6.00	(152)	33	(769)	27.60	(615)	90	(40.90)				
18	(450)	6.00	(152)	36	(828)	31.10	(700)	130	(59.00)				
20	(500)	8.00	(203)	37	(945)	32.30	(790)	200	(90.80)				
24	(600)	8.00	(203)	44	(1119)	38.60	(820)	215	(97.60)				
28	(700)	8.00	(203)	48	(1213)	44.90	(980)	365	(165.60)				
30	(750)	10.00	(254)	51	(1301)	49.20	(1140)	460	(208.70)				
32	(800)	10.00	(254)	53	(1344)	51.60	(1310)	495	(224.60)				
36	(900)	10.00	(254)	61	(1541)	59.40	(1510)	585	(265.40)				
40	(1000)	12.00	(305)	62	(1570)	65.80	(1670)	825	374.20				
42	(1050)	12.00	(305)	66	(1683)	67.30	(1710)	1075	(487.70)				
48	(1200)	12.00	(305)	74	(1868)	75.20	(1910)	1350	(612.40)				
54	(1350)	12.00	(305)	78	(1981)	83.10	(2110)	1630	(739.40)				
60	(1500)	12.00	(305)	84	(2130)	85.00	(2160)	1715	(778.00)				
72	(1800)	12.00	(305)	97	(2452)	111.40	(2830)	1900	(861.90)				

Notes: Higher back pressures can be provided by using internal vacuum supports and/or engineered Hi-Tensile reinforcement, contact PROCO.

1.Dimensions are approximate and may change due to pipe dimension changes, inlet, back pressures and flow rates.

2.Larger sizes available upon request.

3. Weights are approximate.

For higher pressure/vacuum requirements, the **ProFlex™730** Slip-on Rubber Duckbill Check Valve can also be manufactured using a unique Internal Vacuum Supports (IVS) design which is homogeneous to the inner reinforced layers of the valve allowing a full flow with no obstructions and yet providing excellent anti-inversion features.

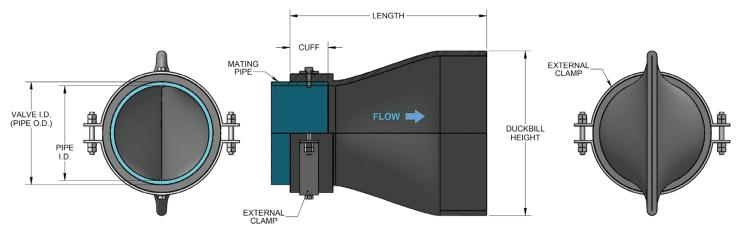


Available Elastomers Neoprene (Barnacle and Algae Resistant), NSF/ANSI Standard 61, EPDM, Nitrile, Natural Rubber, CSM and Chlorobutyl.





Detail of the *ProFlex™* Slip-on Rubber Check Valve; Style 730







Providence for ProFlex Style: 720

The ProFlexTM**720** Flanged In-line Rubber Duckbill Check Valve is designed to fit directly inside of an existing pipe. The unique advantage of this valve is that it can be slipped inside of the pipe and installed between existing pipe flanges, and eliminates the need for a valve body.

The **ProFlex™ 720** Flanged Inline Rubber Duckbill Check Valve comes standard with ANSI 125/150# flange drilling and can also be supplied with ANSI 250/300, DIN, JIS, BS or AS flange patterns.

All **ProFlex™ 720** Flanged Inline Rubber Duckbill Check Valve are special manufactured valves suited to your pipe I.D. and are available up to 96" in diameter and can also be custom manufactured to meet specific head and back pressures.

For higher pressure/vacuum requirements, the **ProFlex™720** Flanged In-line Rubber Duckbill Check Valve can also be manufactured using a unique Internal Vacuum Supports (IVS) design which is homogeneous to the inner reinforced layers of the valve allowing a full flow with no obstructions and yet providing excellent anti-inversion features.


Tab	Table 6: Sizes • Flange Drilling • Working Pressures • Weights													
	/INAL ¹ Pe size	St	tandard D PROCO	imensio Style 72			Standaı	rd Drillir	ig for PRO	CO Style	720	MAXIMUM WORKING	WEIG	GHT ²
	i / (mm)		ength i / (mm)		ll Height ' (mm)		ge O.D. / (mm)	Bolt Circle Inch / (mm)		No. of Holes	Size of Hole Inch / (mm)	(0010)	lbs /	(kgs)
2	(50)	7	(175)	1.90	(48)	6.00	(152.4)	4.75	(120.7)	4	0.750 (19.1) 125	2.00	(1.4)
3	(80)	9	(225)	2.90	(73)	7.50	(190.5)	6.00	(152.4)	4	0.750 (19.1) 125	3.00	(1.8)
4	(100)	10	(252)	3.60	(90)	9.00	(228.6)	7.50	(190.5)	8	0.750 (19.1) 100	5.00	(3.6)
6	(150)	12	(300)	5.60	(140)	11.00	(279.4)	9.50	(241.3)	8	0.875 (22.2) 75	8.00	(5.4)
8	(200)	15	(390)	7.10	(180)	13.50	(342.9)	11.75	(298.5)	8	0.875 (22.2) 75	11.00	(5.9)
10	(250)	19	(483)	9.90	(251)	16.00	(406.4)	14.25	(362.0)	12	1.000 (25.4) 50	18.00	(13.2)
12	(300)	21	(533)	11.90	(302)	19.00	(482.6)	17.00	(431.8)	12	1.000 (25.4) 50	29.00	(16.8)
14	(350)	22	(558)	12.30	(310)	21.00	(533.4)	18.75	(476.3)	12	1.150 (28.6) 50	48.00	(18.6)
16	(400)	23	(572)	15.00	(380)	23.50	(596.9)	21.25	(539.8)	16	1.150 (28.6) 50	54.00	(22.7)
18	(450)	29	(732)	16.60	(420)	25.00	(635.0)	22.75	(577.9)	16	1.250 (31.8) 25	65.00	(71.7)
20	(500)	28	(710)	18.90	(480)	27.50	(698.5)	25.00	(635.0)	20	1.250 (31.8) 25	95.00	(106.1)
24	(600)	34	(860)	22.10	(560)	32.00	(812.8)	29.50	(749.3)	20	1.375 (34.9) 25	165.00	(139.7)
28	(700)	39	(980)	26.40	(670)	36.50	(927.1)	34.00	(863.6)	28	1.375 (34.9) 25	253.00	(164.2)
30	(750)	53	(1354)	29.10	(738)	38.75	(984.3)	36.00	(914.4)	28	1.375 (34.9) 25	305.00	(189.1)
36	(900)	53	(1346)	35.80	(909)	46.00	(1168.4)	42.75	(1085.9)	32	1.625 (41.3) 25	615.00	(226.3)
42	(1,050)	54	(1380)	40.60	(1030)	53.00	(1346.2)	49.50	(1257.3)	36	1.625 (41.3) 25	695.00	(330.7)
48	(1,200)	61	(1555)	46.50	(1180)	59.50	(1511.3)	56.00	(1422.4)	44	1.625 (41.3) 25	735.00	(342.0)
54	(1,350)	65	(1650)	53.20	(1350)	66.25	(1682.8)	62.75	(1593.9)	44	2.000 (50.8) 25	1095.00	(368.8)
60	(1,500)	71	(1800)	58.70	(1490)	73.00	(1854.2)	69.25	(1759.0)	52	2.000 (50.8) 25	1255.00	(437.3)
72	(1,800)	81	(2050)	70.50	(1790)	86.50	(2197.1)	82.50	(2095.5)	60	2.000 (50.8) 25	1590.00	(510.3)

Notes: Higher back pressures can be provided by using internal vacuum supports and/or engineered Hi-Tensile reinforcement, contact PROCO.

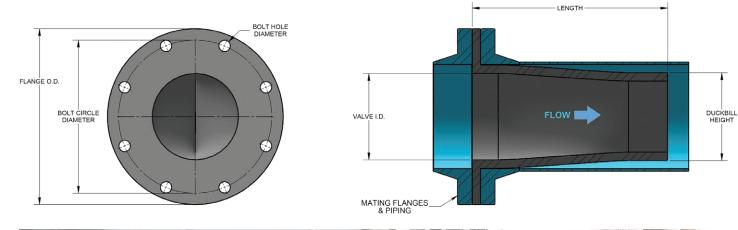
1. Dimensions are approximate and may change due to pipe dimension changes, inlet, back pressures and flow rates.

2.Larger sizes available upon request.

Available Elastomers Neoprene (Barnacle and Algae Resistant), NSF/ANSI Standard 61, EPDM, Nitrile,



Detail of the *ProFlex™* In-line Flanged Rubber Check Valve; Style 720





PROCO 7 4 0 STYLE ProFlex[™] Slip-in Style In-line Rubber Check Valves

ProFlex Style: 740

The *ProFlex*[™]**740** In-line Rubber Duckbill Check Valve is designed to fit directly inside of an existing pipe, and is supplied with a stainless steel internal expandable clamp to secure it in place.


For higher pressure/vacuum requirements, the **ProFlex™740** In-line Rubber Duckbill Check Valve can also be manufactured using a unique Internal Vacuum Supports (IVS) design which is homogeneous to the inner reinforced layers of the valve allowing full flow with no obstructions and yet providing excellent anti-inversion features.

Table 7: Sizes • Working Pressures • Weights												
	/INAL ¹	St	tandard Di	imensio	ns for PROC	O Style 74	0	MAXIMUM WORKING	WE	IGHT ²		
	PE SIZE /(mm)	Cuff V Inch /			ngth / (mm)		l Height (mm)	PRESSURE (PSIG)	lbs	/ (kgs)		
2	(50)	1.50	(38)	7	(173)	1.89	(48)	125	2	(0.91)		
3	(80)	2.99	(76)	10	(261)	2.87	(73)	125	3	(1.37)		
4	(100)	2.99	(76)	11	(288)	3.54	(90)	100	4	(1.82)		
6	(150)	4.02	(102)	14	(362)	5.51	(140)	75	12	(5.45)		
8	(200)	4.02	(102)	18	(452)	7.09	(180)	75	14	(6.36)		
10	(250)	4.02	(102)	22	(558)	9.90	(251)	50	17	(7.72)		
12	(300)	5.98	(152)	24	(610)	11.90	(302)	50	27	(12.25)		
14	(350)	5.98	(152)	26	(670)	12.20	(310)	50	39	(17.70)		
16	(400)	5.98	(152)	27	(684)	14.96	(380)	50	44	(19.96)		
18	(450)	5.98	(152)	33	(844)	16.54	(420)	25	72	(32.66)		
20	(500)	7.99	(203)	34	(873)	18.90	(480)	25	110	(49.90)		
24	(600)	7.99	(203)	38	(973)	22.05	(560)	25	125	(56.70)		
28	(700)	7.99	(203)	43	(1093)	26.38	(670)	25	215	(97.53)		
30	(750)	10.00	(254)	60	(1518)	29.06	(738)	25	415	(188.25)		
36	(900)	10.00	(254)	62	(1575)	35.80	(909)	25	770	(349.27)		
42	(1050)	12.00	(305)	63	(1595)	40.55	(1030)	25	800	(362.88)		
48	(1200)	12.00	(305)	70	(1770)	46.46	(1180)	25	920	(417.31)		
54	(1350)	12.00	(305)	73	(1865)	53.15	(1350)	25	1110	(503.50)		
60	(1500)	12.00	(305)	79	(2015)	58.66	(1490)	25	1200	(544.32)		
72	(1800)	12.00	(305)	89	(2265)	70.47	(1790)	25	1450	(657.72)		

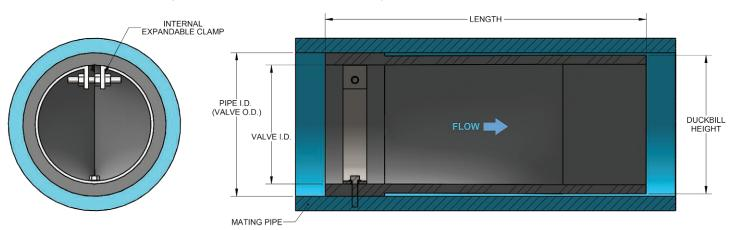
Notes: Higher back pressures can be provided by using internal vacuum supports and/or engineered Hi-Tensile reinforcement, contact PROCO.

1. Dimensions are approximate and may change due to pipe dimension changes, inlet, back pressures and flow rates.

2. Larger sizes available upon request.



Detail of the *ProFlex*[™] Slip-in In-line Rubber Check Valve; Style 740







Unique Features

- Maintenance free
- Will seal even with solids entrapment
- Designed to withstand wear
- Quiet operation, no water hammer!
- 100% backflow prevention
- Tough enough for abrasive slurries
- No body halves with problematic sealing issues

The **ProFlex™ 750** is designed to be the answer to enclosed body check valve requirements for slurry applications. It requires no external power sources, thereby making operation costs obsolete.

The valve's unique design means there are no mechanical parts to break down or wear therefore reducing maintenance costs.

The **ProFlex™ 750** easily allows flow of abrasive materials such as raw sewage, sludges or slurries. The elastomer's flexible design allows the media to flow without significant head losses and will seal around solids trapped in the valve.

The **ProFlex™ 750** valves are versatile and can be installed either horizontally or vertically and are designed within industry standards for flange size and drilling.

Vacuum supports can be supplied independent to the valve as well as internal supports which can ensure back pressures up to 600 psi depending on pipe size.

Applications

Potable Water Outfalls – Stand Pipes - Sewer Interceptors - Wet Wells - Mine Tailing Pipeline outfalls - Dredging – Scrubber Pipe Systems - Outfall Lines – Pneumatic Conveying- Pump Backflow Protection

Construction

The solid carbon steel body (optional materials are available) and one-piece rubber valve provide lasting durability. The unique feature is the pull through design which provides a tamper proof valve required for Homeland Security Issues. The 2 flush ports allows for easy cleaning of the valve's interior body.

Replacement Costs?

Cost Effective and Simple! The inner sleeve is a standard **ProFlex™710** readily available for quick replacement if the sleeve does need unlikely replacement.



Table 8: Sizes • Dimensions • Working Pressure													
	AL PIPE ZE	Len) gth	(Height Dimei	t (Max.	Width	V (Max. 0.D.)		king sure				
in.	mm	in.	mm	in.	mm	in.	mm	PSI	Bar				
1	25	8.4	214	5.5	140	7.9	200	125	8.6				
1.25	32	8.8	224	5.5	140	7.9	200	125	8.6				
1.5	40	9.2	233	5.5	140	7.9	200	125	8.6				
2	50	9.8	250	8.5	216	11.4	290	125	8.6				
2.5	65	10.7	271	8.5	216	11.4	290	125	8.6				
3	80	12.6	321	9.5	241	12.4	315	125	8.6				
4	100	16.9	429	10.5	267	13.4	341	125	8.6				
6	150	22.0	559	12.8	325	16.3	415	100	6.9				
8	200	24.4	619	15.8	401	19.3	491	100	8.6				
10	250	26.6	676	20.8	528	24.3	618	75	5.2				
12	300	28	711	24.8	630	28.3	720	75	5.2				
14	350	34.3	872	26.8	680	30.3	770	50	3.4				
16	400	37.2	946	30.7	780	34.3	870	50	3.4				
18	450	38.4	975	34.6	880	38.3	970	50	3.4				
20	500	39.4	1002	36.6	930	40.2	1020	50	3.4				
24	600	51.0	1295	43.0	1091	46.3	1181	50	3.4				

Notes: Higher back pressures can be provided by using internal vacuum supports and/or engineered Hi-Tensile reinforcement, contact PROCO.

1. Dimensions are approximate and may change due to pipe dimension changes, inlet, back pressures and flow rates.

2. Larger sizes available upon request.

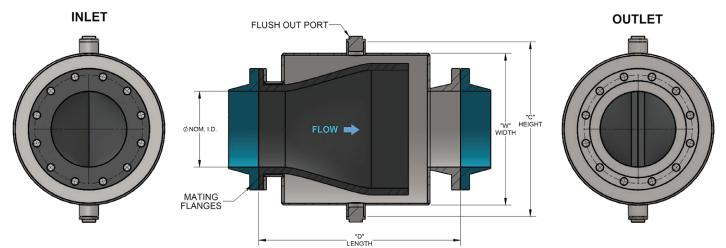
Available Elastomers Neoprene (Barnacle and Algae Resistant), NSF/ANSI Standard 61, EPDM, Nitrile, Natural Rubber, CSM and Chlorobutyl.



Vacuum and high back pressure supports ensure continued protection in severe back flow conditions



Detail of the *ProFlex*[™] Jacketed In-line Flanged Rubber Check Valve; Style 750





PROCO ZZZ CONSTRUCTION OF STYLE Check Valves

Available Elastomers

leoprene (Barnacle and Algae Resistant), NSF/ANSI Standard 61, EPDM, Nitrile, Natural Rubber, CSM and Chlorobutyl.

The ProFlex™770/780 Wafer Style In-line Rubber Check Valves are designed to be installed between two mating flanges and offers space saving dimensions as opposed to other flap type check valves.

The **ProFlex™ 780** Wafer Style In-line Rubber Check Valve comes standard with ANSI 125/150# flange drilling and can also be supplied with ANSI 250/300, DIN, JIS, BS or AS flange patterns.

The **ProFlex™770** Wafer Style In-line Rubber Check Valve Is designed to fit securely inside the bolt circle of the mating flanges.



Tab	Table 9: Sizes • Dimensions • Flow Data														
NO	MINAL ¹	Stand	ard Dimer Style	nsions foi e 770	r PROCO	Bi	ack	VELOCITY (ft/s) vs. HEADLOSS (ft) ²							
	PE SIZE h / (mm)	Thio	late kness / (mm)		e O.D. / (mm)		Pressure PSIG / (bar)		2	4	6	8	10		
4	(100)	0.250	(6.35)	6.19	(157.23)	150	(10.0)	0.40	1.29	3.97	6.18	8.17	9.83		
6	(150)	0.250	(6.35)	8.50	(215.90)	150	(10.0)	0.44	1.48	4.31	6.54	8.50	10.16		
8	(200)	0.375	(9.53)	10.63	(270.00)	150	(10.0)	0.48	1.67	4.64	6.91	8.84	10.48		
10	(250)	0.375	(9.53)	12.75	(323.85)	150	(10.0)	0.52	1.86	4.98	7.27	9.17	10.81		
12	(300)	0.500	(12.70)	15.00	(381.00)	150	(10.0)	0.56	2.05	5.32	7.63	9.51	11.14		
14	(350)	0.500	(12.70)	16.25	(412.75)	150	(10.0)	1.18	2.77	5.82	8.02	9.79	11.37		
16	(400)	0.750	(19.05)	18.00	(457.20)	150	(10.0)	1.80	3.50	6.33	8.41	10.08	11.60		
18	(450)	0.750	(19.05)	19.88	(504.95)	150	(10.0)	2.42	4.23	6.84	8.79	10.37	11.83		
20	(500)	0.750	(19.05)	22.00	(558.80)	150	(10.0)	2.82	4.69	7.17	9.05	10.56	11.98		
24	(600)	1.000	(25.40)	27.25	(692.15)	150	(10.0)	2.86	4.75	7.24	9.12	10.64	12.06		
30	(750)	1.000	(25.40)	34.50	(876.30)	150	(10.0)	2.93	4.84	7.35	9.21	10.75	12.17		
36	(900)	1.000	(25.40)	41.00	(1041.40)	150	(10.0)	2.99	4.93	7.46	9.31	10.86	12.28		

Notes: Higher back pressures can be provided by using internal vacuum supports and/or engineered Hi-Tensile reinforcement, contact PROCO.

1. Dimensions are approximate and may change due to pipe dimension changes, inlet, back pressures and flow rates.

2.Larger sizes available upon request.3. Weights are approximate.

17

PROCO ProFlex[®] Water Style STYLE Rubber Check Valves

Inlet Valves

- ProFlex[™] Style 710
- Opens during tank filling
- Provides complete mixing
- with optimal jet velocities
- Closed during tank draining

Outlet Valves

- ProFlex[™] Style 780
- Closed during tank filling
- Opens for tank draining



Та	Table 10: Sizes • Dimensions • Drilling • Flow Data													
N	OMINAL 1	St	andard Dimensi	ons for PROCO S	tyle 78	0	Back	VELOCITY (ft/s) vs. HEADLOSS (ft) ²					LOSS	
	PE SIZE Inch / (mm)	Plate Thickness Inch / (mm)	Flange O.D. Inch / (mm)	Bolt Circle Inch / (mm)	No. of Holes	Size of Holes Inch / (mm)	Pressure PSIG / (Bar)	1	2	4	6	8	10	
4	(100)	0.250 (6.35)	9.00 (228.60)	7.50 (190.50)	8	0.750 (19.1)	150 (10.0)	0.40	1.29	3.97	6.18	8.17	9.83	
6	(150)	0.250 (6.35)	11.00 (279.40)	9.50 (241.30)	8	0.875 (22.2)	150 (10.0)	0.44	1.48	4.31	6.54	8.50	10.16	
8	(200)	0.375 (9.53)	13.50 (342.90)	11.75 (298.45)	8	0.875 (22.2)	150 (10.0)	0.48	1.67	4.64	6.91	8.84	10.48	
10	(250)	0.375 (9.53)	16.00 (406.40)	14.25 (361.95)	12	1.000 (25.4)	150 (10.0)	0.52	1.86	4.98	7.27	9.17	10.81	
12	(300)	0.500 (12.70)	19.00 (482.60)	17.00 (431.80)	12	1.000 (25.4)	150 (10.0)	0.56	2.05	5.32	7.63	9.51	11.14	
14	(350)	0.500 (12.70)	21.00 (533.40)	18.75 (476.25)	12	1.250 (31.8)	150 (10.0)	1.18	2.77	5.82	8.02	9.79	11.37	
16	(400)	0.750 (19.05)	23.50 (596.90)	21.25 (539.75)	16	1.250 (31.8)	150 (10.0)	1.80	3.50	6.33	8.41	10.08	11.60	
18	(450)	0.750 (19.05)	25.00 (635.00)	22.75 (577.85)	16	1.250 (31.8)	150 (10.0)	2.42	4.23	6.84	8.79	10.37	11.83	
20	(500)	0.750 (19.05)	27.50 (698.50)	25.00 (635.00)	20	1.250 (31.8)	150 (10.0)	2.82	4.69	7.17	9.05	10.37	11.98	
24	(600)	1.000 (25.40)	32.00 (812.80)	29.50 (749.30)	20	1.375 (34.9)	150 (10.0)	2.86	4.75	7.24	9.12	10.56	12.06	
30	(750)	1.000 (25.40)	38.75 (984.25)	36.00 (914.40)	28	1.375 (34.9)	150 (10.0)	2.93	4.84	7.35	9.21	10.75	12.17	
36	(900)	1.000 (25.40)	46.00 (1168.40)	42.75 (1085.85)	32	1.625 (41.3)	150 (10.0)	2.99	4.93	7.46	9.31	10.86	12.28	

Notes: Higher back pressures can be provided by using internal vacuum supports and/or engineered Hi-Tensile reinforcement, contact PROCO.

1. Dimensions are approximate and may change due to pipe dimension changes, inlet, back pressures and flow rates.

- 2.Larger sizes available upon request.
- 3. Weights are approximate.

(800) 344-3246 sales@procoproducts.com



The ProFlex™ 790 Low Headloss In-line Rubber Duckbill Check Valve design allows for a passive flow and allows the valve to be installed without having to do any modifications to existing structures or costly pre-install planning. The unique fold away design of the inner sleeve also allows for a near full port flow, allowing for quick drainage.

The **ProFlex™** 790 Low Headloss In-line Rubber Duckbill Check Valve is the valve of choice for municipalities, airport runway runoffs, railway washouts, highway flood damage prevention and odor control. The 790's unique design provides

rapid dispersion of head pressures and with its low cracking pressure, it prevents upstream flooding.

Table 11: Sizes • Weights

The **ProFlex™** 790 Low Headloss In-line Rubber Duckbill Check Valve's ZERO backflow design, make it the perfect fit for:

• Combined Sewer Overflows (CSO'S):

A combined sewer is a sewage collection system of pipe and tunnels designed to also collect surface runoff. Combined sewers can cause serious water pollution problems during combined sewer overflow (CSO) events when wet weather flows exceed the sewage treatment plant capacity.

• Sanitary Sewer Overflow:

A condition in which untreated sewage is discharged from a sanitary sewer into the environment prior to reaching sewage treatment facilities.

• Outfalls:

An outfall is the discharge point of a waste stream into a body of water; alternatively, it may be the outlet of a river, drain or a sewer where it discharges into a body of water.

N	OMINAL ¹	Internal	Standard Dimens	ions/Ratings for Pl	ROCO Style 790	
	PIPE SIZE Valve I.D. Inch / (mm) 2 (80) 1		Cuff Width Inch / (mm)	Length Inch / (mm)	Backpressure Feet / (m)	WEIGHT ² lbs / (kgs)
3	(80)	1 1	2.00 (38)	8 (204)	40 (12)	5 (2.27)
4	(100)	1 1	2.00 (38)	9 (229)	40 (12)	5 (2.27)
6	(150)	1 1	3.00 (51)	12 (305)	40 (12)	8 (3.63)
8	(200)	1 1	3.00 (51)	14 (356)	40 (12)	14 (6.36)
10	(250)	1 1	3.00 (51)	16 (407)	40 (12)	18 (8.17)
12	(300)	1 1	3.00 (51)	20 (508)	40 (12)	35 (15.88)
14	(350)	1 1	5.00 (102)	26 (661)	20 (6)	75 (34.02)
10	(400)	1 1	5.00 (102)	29 (737)	20 (6)	115 (52.17)
18	(450)	1 1	5.00 (102)	31 (788)	20 (6)	137 (62.15)
20	(500)	2 2	8.00 (203)	43 (1093)	20 (6)	210 (95.26)
24	(600)	2 2	8.00 (203)	48 (1220)	20 (6)	300 (136.08)
30	(750)	2 2	8.00 (203)	55 (1397)	20 (6)	476 (215.92)
30	(900)	2 2	8.00 (203)	63 (1601)	20 (6)	785 (356.08)
42	(1050)	2 2	8.00 (203)	71 (1804)	15 (5)	1350 (612.36)
48	(1200)	2 3	8.00 (203)	80 (2032)	15 (5)	1725 (782.46)
54	(1350)	2 3	8.00 (203)	87 (2210)	15 (5)	2500 (1134.00)
60	(1500)	2 3	12.00 (305)	103 (2617)	15 (5)	3225 (1462.86)
72	(1800)	3 3	12.00 (305)	127 (3226)	12 (4)	6650 (3016.43)



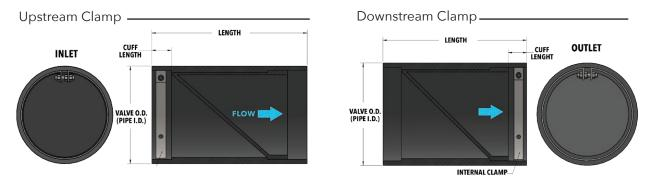
Notes: Higher back pressures can be provided by using internal vacuum supports and/or engineered Hi-Tensile reinforcement, contact PROCO.

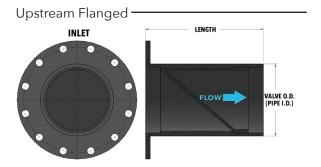
1. Dimensions are approximate and may change due to pipe dimension changes, inlet, back pressures and flow rates.

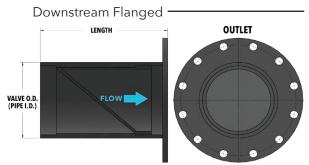
2.Larger sizes available upon request.



Detail of the *ProFlex*[™] Low Headloss In-line Rubber Check Valve; Style 790









Frequently Asked Questions

ProFlex[™] Check Valves

1. Does the *ProFlex*[™] rubber check valve have to be installed in a certain position?

Yes; it should be installed in a vertical position with the bill being the vertical. In zero clearance situations the valve can be rotated up to 30-35 Deg to gain bottom clearance if required.

2. In which degree can the *ProFlex*[™] rubber check valve be installed?

Because the valve is not reliant on any hinges, gates, or weights the *ProFlex*[™] rubber check valve can be installed in any angle from vertical to horizontal.

3. What is "Back Pressure"?

When the *ProFlex*[™] rubber check valve is submerged in a liquid it is subjected to external pressure. It is critical that the maximum depth that the valve will be submerged is specified as this will be considered the maximum back pressure that the valve will be subjected to.

4. What is the cracking pressure to allow the valve to open?

1"to 2" of water column over back pressure will normally drain a pipe.

5. What back pressures can the *ProFlex*[™] rubber check valve withstand?

Back pressures are in direct relation to the size of the valve, on the smaller diameters it is acceptable to specify up to 200 psi of back pressure and on larger diameters a back pressure limitation would be approximately 12 psi. Each *ProFlex*[™] rubber check valve is manufactured to the exact line pressure, back pressure and flow rates which we require from you for manufacture. Proco can even supply valves up to 650 psi utilizing internal back pressure supports.

6. What are the most common installations?

The *ProFlex*[™] 710 flanged rubber check valve is bolted directly to a head wall replacing an existing flap gate, the *ProFlex*[™] 730 sleeved type rubber check valves are clamped directly to a fabricated flanged nipple or clamped directly to an existing pipe.

7. Can I use the *ProFlex*[™] rubber check valve on potable water applications?

The *ProFlex*[™] rubber check valves are available with an ANSI/NSF-61 certified elastomer. Due to the large demand for clean water and potable applications, this will eliminate the concerns commonly affiliated with contaminants or leaching of elastomers in potable water systems.

8. Can the *ProFlex[™]* rubber check valve be installed on an "out of round" pipe?

Yes, please have the approximate dimensions from 4 different angles to provide proper sizing.

9. Can river currents and ocean waves damage the valves?

In most cases river currents and ocean waves will not damage the *ProFlex*[™] rubber check valves, but if currents or waves in question are of an abnormal nature, it is suggested that side walls or rock pilings are utilized.

10. Can the *ProFlex*[™] rubber check valve be used as a pressure relief valve?

The *ProFlex*[™] rubber check valves have been designed to offer superior service as a backflow preventer and can also be considered as a pressure relief valve. Often used on reservoirs to prevent hydraulic lifting or floating of tanks.

11. Can PROCO make a special design to suit my requirements?

In most instances the *ProFlex*[™] rubber check valve can be fabricated to suit different applications. Contact **PROCO** for your requirements.

12. What types of elastomer are available?

The *ProFlex*[™] rubber check valves can be manufactured and supplied to withstand almost any type of media. Most commonly supplied is a barnacle and algae resistant Neoprene. Other common elastomers available are ANSI/NSF-61, ANSI/NSF-372 & EPDM. Contact Proco for other available elastomers.

13. What types of materials are available for the backing rings and banding clamps?

ProFlex[™] rubber check valves are supplied with 316 stainless steel backing rings and 304 stainless steel clamps as a standard. Other materials are available upon request.

14. Can the *ProFlex*[™] 710 be supplied with special flanges or drilling?

Yes, the standard drilling pattern is ANSI 125/150# drilling, other drilling standards such as: ANSI 250/300#, BS-10, DIN NP-10 and DIN NP-16, JIS-5k and JIS-10K are available upon special request.

15. Can I install a *ProFlex*[™] rubber check valve near a residential area?

Yes, one of the unique features of the *ProFlex*[™] rubber check valve is the design of the bill section. While the bill will open and allow passage of fluid when head pressure is present, the bill will close and not allow children or animals to crawl inside when there is no head pressure.

Since the *ProFlex*[™] rubber check valve is manufactured entirely of rubber compounds there is no chance of loud banging which is commonly heard from flap type valves.

16. Can I use a *ProFlex*[™] rubber check valve in winter conditions?

Yes, as in any installation the *ProFlex*[™] rubber check valve will not be hindered by winter or sub-zero installations. If the valve is installed in a running water application the valve will continue to operate satisfactorily, due to the elastomers unique chemical makeup. If unusual circumstances occur the *ProFlex*[™] rubber check valve will freeze without any damage and will return to operation upon thaw.

17. Will the *ProFlex*[™] rubber check valve operate if buried in sand or sediment?

In normal conditions the discharge flow will create a small flow pattern which will then be followed by the flow velocity of the media. This velocity will flush the rest of the sediment away from the valve opening. This has been found to be unique only to the straight bill design as supplied by **Proco**.

18. What is the maximum temperature that the *ProFlex*[™] rubber check valve can handle?

Temperature can range from – 65 Deg to +400 Deg depending on the specified elastomer.

19. What is the life expectancy of the *ProFlex*[™] Rubber check valves?

All of the *ProFlex*[™] valves are manufactured with the highest grade of elastomers, which commonly are known to supply 35-50 years of service life.

The specified Inlet Pressure opens the *ProFlex*[™] Rubber Check Valve allowing flow.

> The specified Back Pressure forces the *ProFlex*^w Rubber Check Valve to close preventing backflow.







(800) 344-3246 sales@procoproducts.com







REPRESENTED BY:

INTERNATIONAL



